HITACHI

Reliable solutions

ZAXIS130/135



HYDRAULIC EXCAVATOR

Model code: ZX130-7

Engine rated power : 74 kW (ISO14396) /

73 kW (ISO 9249)

Operating weight: 13 300 – 15 700 kg Bucket ISO heaped: 0.19 - 0.66 m³ Model code: ZX135US-7

Engine rated power: 74 kW (ISO14396) /

73 kW (ISO 9249)

Operating weight: 13 800 – 16 000 kg Bucket ISO heaped: 0.19 - 0.66 m³

You're in control

You're at the heart of Hitachi's design for its latest range of excavators. To continuously improve on previous generation machines we've focused on enhancing your experience in the cab as an operator.

We've considered the challenges you face as the owner of a successful business. And we've zoomed in on the ways in which we can support you over the life cycle of your machine.

By putting you at the heart of the Zaxis-7 range, we invite you to take control – over your workspace and your fleet.

And by working in partnership, we will help you to create your vision.







Inside



In control of your business

8. Improve your profit



In control of your comfort

10. Feel the difference



In control of your environment

12. Increase your safety



In control of your assets

14. Boost your uptime



In control of your fleet

16. Manage your machine



In control of your uptime

18. Protect your investment



In control of your performance

20. Get more from your machine

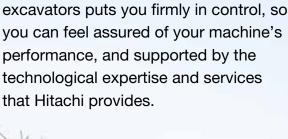
Complete control

The new Zaxis-7 range of medium





The expanded cab interior provides a more comfortable working environment.







Sensors monitor oil continuously and contribute to preventative maintenance, helping to reduce downtime.





ConSite Pocket app allows you to manage and monitor your fleet remotely.





Options such as Hitachi ground engaging tools enable you to enhance the performance of your excavator.





Improved access to components ensures maintenance is quick and easy.





Integrated console and seat suspension gives a greater sense of control, and helps to reduce fatigue.





Visibility of the job site is excellent thanks to the Aerial Angle camera system and new LCD monitor.







The improved efficiency of the new HIOS V hydraulic system reduces fuel consumption and results in higher productivity.





The ECO gauge on the monitor indicates how to lower fuel consumption and reduce costs.



Control zone

Enhanced comfort and safety features are at your fingertips in the refined cab of Zaxis-7 excavators, giving you the power to perform productively, with ease and reduced fatigue.

- 1 Increased sweeping area of parallel link wiper enhances visibility in difficult working conditions.
- 2 Air conditioning and audio are easily controlled via the
- 3 Low-reflective colour 8" LCD monitor is easy to view and navigate.
- USB socket and smartphone holder helps you stay connected.
- (5) **Drinks holder** is easy to detach for cleaning.
- 6 Additional joystick controls for effortless operation.
- 7 Ergonomic design gives you convenient access to controls.
- 8 Bluetooth® for hands-free calls and DAB+ radio for music while you work.

- (9) Multifunctional control panel makes operation easier.
- (10) Improved sound isolation makes this one of the quietest cabs in the market.
- (1) User-friendly storage space keeps your workspace tidy and clutter-free.
- (12) Coat hooks take care of your personal belongings.
- (13) One-touch adjustment lever for console so you can work comfortably in the optimum position.
- (14) Integrated console and seat suspension gives a greater sense of control and helps to reduce fatigue.
- (15) Increased legroom creates a more spacious cab.
- (16) Optimal pedal layout helps to reduce fatigue.



Operation is easy with ergonomically designed controls and switches.



Bluetooth® connection for hands-free calls while you work.

In control of your business



Improve your profit

The success of your business depends on the reliability and efficiency of your construction machinery. With Hitachi's latest Zaxis-7 medium excavators, you can count on the highest quality, the ultimate in operating comfort and reduced running costs – all of which will have a positive impact on your bottom line.

You can look forward to increasing your profits thanks to the impressive fuel economy of these Stage-V compliant machines. The stunning new-look ZX130-7 and ZX135US-7 deliver up to 9% less fuel consumption than the previous models. Hitachi's industry-leading hydraulic system, HIOS V, contributes to reducing fuel consumption.

Life-cycle costs are reduced with the new Stage V-compliant engine, which does not require an SCR system. This eliminates the need for urea, filter replacements and associated maintenance, saving you time and money.

Your operators can also control fuel efficiency – and reduce costs – by using the all-new ECO gauge. This is clearly visible on the multifunctional colour LCD eight-inch monitor.

In addition, you can boost your profits by working on a wider range of projects thanks to the excellent versatility of Zaxis-7 excavators. Different attachments are quickly changed using the enhanced attachment support system on the monitor.

With a simple adjustment to suit your operator's preference and job site requirements, you can fine-tune your machine for optimum productivity – while still reducing fuel consumption. Special application versions of these models can be used for specific tasks, such as slope finishing and dredging (super long front) and underground excavation (telescopic arm and short reach front).

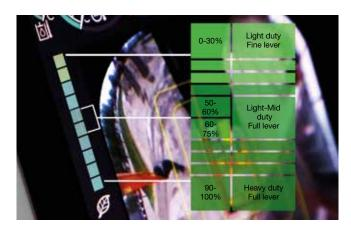




A fuel saving of up to 9% is achieved with the HIOS V hydraulic system.



 $\ensuremath{\mathsf{HIOS}}\xspace \ensuremath{\mathsf{V}}\xspace$ hydraulic system increases front speed and reduces fuel consumption.



The ECO gauge helps to deliver better fuel consumption.



The attachment support system enables increased versatility.



You're in control with a spacious, tidy and enjoyable working environment.



The ZX135US-7 has a larger cab and wider door opening for easier access.



The LCD monitor is easy to view with hi-res anti-glare screen.



In control of your comfort



Feel the difference

Hitachi's redesigned, state-of-the-art Zaxis-7 excavator cab gives you the perfect working environment. The ultra-spacious ZX130-7 and ZX135US-7 offer you an industry-leading, first-class cab with the ultimate in comfort and quality, as well as some of the lowest noise levels in the market and 16% less vibration than the previous generation. The cab of the ZX135US-7 has a 15cm wider door opening and an enlarged interior, with increased legroom for greater comfort.

Feel the difference with the synchronised motion of the seat and console, designed to ensure you feel less tired at the end of the working day. Stretch out in the most spacious Hitachi cab yet, with improved pedal layout and ample head clearance. And sit comfortably thanks to the easily adjustable console height with three positions to choose from.

Easy operation comes from the new ergonomic design of the console and switches, and convenient access to controls. You can navigate quickly through the menu on the 8" LCD monitor with the multifunctional controller. The hi-res anti-glare screen is also easier to view, and the refreshed layout offers a clear display and desirable functionality – such as air conditioning, DAB+ radio and Bluetooth®.

With more storage for your personal belongings, such as your coat, smartphone and drink, you'll feel instantly relaxed and ready for your shift. Added practical functions to the joysticks, such as wiper, engine idle and audio mute controls, will make your working day effortless and enjoyable.



Ergonomic multifunctional control panel provides easy access.

In control of your environment



Increase your safety

Your ability to work safely is vital, not only for your own wellbeing, but also for the successful completion of any project. To protect yourself and your machine from potential hazards, the new Hitachi Zaxis-7 excavators give you a superior view of your surroundings, so you can see the job site from all angles.

The visibility you enjoy from the cab includes an exceptional 270-degree bird's-eye view with the Aerial Angle camera system. You can choose from six image options to view the machine's immediate environment, which enables you to control your own safety – as well as that of those around you.

To help you to work more confidently and efficiently, even in the most challenging of conditions, Zaxis-7 excavators are fitted with some impressive new features. From the LED work lights and the windscreen wiper with an increased sweeping area, to the large reflective strips on the counterweight and optional roller sunshades, you'll have the visibility you need when it matters most.

Attention to detail is also fundamental to a safe working environment – and the repositioning of the pilot shutoff lever is a perfect example. It is now within easy reach to prevent any unintentional actions.



The pilot shutoff lever offers enhanced safety in the cab.





Wider wiper design provides greater visibility.



Control your safety with the 270-degree view Aerial Angle camera system.



Choose between different image layouts to suit your working environment.



LED work lights improve visibility in challenging conditions.



Access to filters has improved on the ZX135US-7.



Improvements to the undercarriage have enhanced durability.



Enlarged radiator door (ZX135US-7) provides easy access for cleaning and maintenance.



Designed for durability and easy maintenance, Zaxis-7 excavators increase uptime and reduce the total cost of ownership.



In control of your assets



Boost your uptime

Completing a project on time and on budget depends on the ability of your construction equipment to perform all day, every day. That's why Hitachi owners have profited from generations of ultra-reliable and durable machinery – and the Zaxis-7 range is no exception.

The latest Hitachi medium excavators have been built to last, so that you can remain in complete control of your assets. They have been tested rigorously and continuously at dedicated facilities in Japan with the goal of significantly boosting your uptime.

As a result, a wide range of new components have been fitted to the latest Stage-V compliant machines to further enhance their reliability. Improvements to the undercarriage, including a strengthened X beam, reinforced idler brackets and enhanced idlers, have increased durability.

Downtime is minimised by the priority given to easy maintenance and cleaning – saving you time and money. The expanded radiator door on the ZX135US-7 accommodates a larger battery, and provides easy access to the radiator net and air cleaner filter.



Manage your machine

Hitachi offers a wide range of after-sales services to help you feel in total control of your fleet and workload. These initiatives give you access to vital data and tools to manage your machine.

Remote monitoring systems Owner's Site and ConSite send operational data daily via GPRS or satellite from your excavator to www.globaleservice.com. This includes: ratios of operating hours to enhance efficiency; fuel consumption to manage running costs; and machine location for planning purposes. ConSite summarises the information in a monthly email.

The ConSite Pocket App sends you real-time alerts for issues arising with your machine. You'll receive recommendations on what to do and step-by-step help guides. The app also enables you to see the location of your fleet.

A unique innovation continuously monitors the quality of engine and hydraulic oil, 24/7. Data is transmitted daily via two oil sensors to Global e-Service. These detect if the oil quality has deteriorated, due to contamination or low viscosity. If this happens, you and your authorised Hitachi dealer will receive an alert.

This innovative feature provides accurate estimations of when oil changes are required. It reduces maintenance and unscheduled downtime, and gives you peace of mind thanks to scheduled servicing and ultimately a higher resale value.



The unique oil sensor reduces maintenance and downtime.



A wide range of data on Global e-Service enhances efficiency.



The alerts on the ConSite Pocket App provide real-time information.



Hitachi offers a wide range of after-sales services for planning maintenance and managing running costs.



Minimise downtime with Hitachi Genuine Parts.



HELP extended warranties and service contracts provide optimal performance.



Hitachi Premium Rental enables you to pay as you earn.



Hitachi provides the highest level of technical support.



In control of your uptime



Protect your investment

If your machine will be working in severe conditions, or you want to minimise repair costs, you can take advantage of a unique extended warranty programme called HELP (Hitachi Extended Life Program) and comprehensive service contracts. These can help to optimise performance, reduce downtime and ensure a higher resale value.

We apply the same technological expertise to our wide range of high-quality parts as we do our machines. As a result, you can minimise unscheduled downtime and ensure maximum availability.

The parts range includes Hitachi Genuine Parts, Performance Parts, filters, undercarriages, and remanufactured components. We also offer ground engaging tools and buckets, which have been manufactured to the same exacting standards.

As your business grows, you may need to extend your fleet to meet the demands of new contracts. Why not try before you buy with the Hitachi Premium Rental programme? This gives you immediate access to Zaxis-7 medium excavators for a period of one month to a year.

Along with the reliability, quality and service you would expect from the Hitachi brand, Hitachi Premium Rental offers flexible contracts and fixed costs that make it easier for you to budget.

In control of your performance



GET more from your machine

Designed to work in perfect harmony with your machine, Hitachi's durable hydraulic breakers, buckets and ground engaging tools (GET) will increase your profit by maximising productivity and uptime. Manufactured to the same high standards as all Hitachi construction equipment, they offer unrivalled reliability and exceptional performance.

Buckets

You can increase the versatility of your excavator by choosing the right bucket for the job. For loading light materials or heavy-duty work, Hitachi buckets can be customised to meet your needs. You have a wide range of options to choose from - including GD, HD and XHD buckets with different capacities and widths - and quick coupler connections such as CW, pin grabber and S-coupling are also available.

Ground engaging tools

You can enhance the digging power and productivity of your excavator with Hitachi GET. Quick and safe to install and replace, they fit precisely to your attachments and can be tailored to suit the task. Using Hitachi GET can reduce your maintenance costs and downtime, lower fuel consumption and enhance the overall performance of your machine.

Breakers

High-performance hydraulic breakers – approved by Hitachi – are perfectly suited to medium excavators. They are easy to maintain and user-friendly, and their high-quality materials ensure a long lifetime. This means reduced maintenance costs, fewer replacement parts and minimal downtime.



same high standards as all Hitachi construction equipment.





Hitachi offers a wide variety of attachments to suit your application.



 $\label{thm:linear} \mbox{Hitachi breakers are lightweight with high impact energy.}$



Hitachi GET include self-sharpening teeth and reliable adapters to ensure a precise fit.





EH dump trucks and EX ultra-large excavators



Special application excavators



Create your vision

In control of your world

When you take delivery of a Hitachi machine, you become part of the latest generation of a global family. With a 50-year heritage in designing hydraulic excavators, and a reputation as the industry's leading mining machine manufacturer, the Hitachi network will give you access to a range of exceptional construction equipment.

Like the new Zaxis-7 excavators, Hitachi wheel loaders, rigid dump trucks, and special application machines incorporate advanced technology and pioneering expertise. This is inspired by parent company Hitachi Ltd, which was founded on the philosophy to make a positive contribution to society through technology.

In addition to the latest products made at state-of-the-art facilities and built to the highest quality standards, you'll have the support of our experienced engineers and dedicated dealer personnel. You'll also benefit from market-leading services and initiatives, such as Premium Rental and Premium Used, which have been created to enhance your experience as a Hitachi customer.

Whatever vision you wish to create, Hitachi has the product, people, solutions and services you need to make it become a reality – and empower you to take control of your world.



ZW wheel loaders



Mini excavators

ENGINE

Type 4-cycle water-cooled, common rail direct injection Aspiration Turbocharged, intercooled, cooled EGR

Aftertreatment DOC+CSF system

No. of cylinders 4

Rated power

ISO 14396 : 2002 74 kW at 2 000 min⁻¹ ISO 9249: 2007 73 kW at 2 000 min-1 Maximum torque 390 Nm at 1 700 min⁻¹ Piston displacement 2.982 L

Bore and stroke 96 mm x 103 mm Batteries 2 x 12 V / 74 Ah

HYDRAULIC SYSTEM

Hydraulic Pumps

Main pumps 2 variable displacement axial piston pumps

Maximum oil flow 2 x 117 L/min Pilot pump 1 gear pump Maximum oil flow 33.6 L/min

Hydraulic Motors

Travel	2 variable displacement axial piston motors
Swing	1 axial piston motor

Relief Valve Settings

Implement circuit	34.3 MPa
Swing circuit	32.3 MPa
Travel circuit	34.3 MPa
Pilot circuit	3.9 MPa
Power boost	36.3 MPa

Hydraulic Cylinders

Unit: mm

	Quantity	Bore	Rod diameter
Boom	2	105	70
Arm	1	115	80
Bucket	1	100	70
Positioning *1	1	140	95

^{*1 :} For 2-piece boom

UPPERSTRUCTURE

Revolving Frame

D-section frame for resistance to deformation.

Swing Device

Axial piston motor with planetary reduction gear is bathed in oil. Swing circle is single-row. Swing parking brake is spring-set/hydraulic-released disc type.

Swing speed	 13.3 min ⁻¹
Swing torque	 34 kNm

UNDERCARRIAGE

Tracks

Heat-treated connecting pins with dirt seals. Hydraulic (grease) track adjusters with shock-absorbing recoil springs.

Numbers of Rollers and Shoes on Each Side

	ZX130-7 / ZX135US-7	ZX130LCN-7
Upper rollers	1	2
Lower rollers	7	7
Track shoes	44	46
Track guards	1	1

Travel Device

Each track driven by 2-speed axial piston motor. Parking brake is spring-set/hydraulic-released disc type.

Automatic transmission system: High-Low.

Travel speeds High: 0 to 5.5 km/h Low: 0 to 3.3 km/h

Maximum traction force ... 117 kN

Gradeability 70% (35 degree) continuous

ENVIRONMENT

Engine Emissions

EU Stage V

Sounds Level

ZX130-7 / ZX130LCN-7

Sound level in cab according to ISO 6396: 2008	LpA 69 dB(A)
External sound level according to ISO 6395 : 2008 and	
EU Directive 2000/14/EC	LwA 98 dB(A)
ZX135US-7	
Sound level in cab according to ISO 6396: 2008	LpA 69 dB(A)
External sound level according to ISO 6395 : 2008 and	
EU Directive 2000/14/EC	LwA 99 dB(A)

Air Conditioning System

The air conditioning system contains fluorinated greenhouse gases. Refrigerant type: HFC-134a, GWP: 1430, Amount: 0.85 kg, CO₂e: 1.22 ton.

SERVICE REFILL CAPACITIES

		Unit: L
	ZX130-7 / ZX130LCN-7	ZX135US-7
Fuel tank	285.0	200 .0
Engine coolant	19.0	18.7
Engine oil	19.1	19.1
Swing device	3.2	3.2
Travel device (each side)	4.2	4.2
Hydraulic system	198.0	155.0
Hydraulic oil tank	82.0	61.0

WEIGHTS AND GROUND PRESSURE

Operating Weight and Ground Pressure

			ZX130 ₋₇			ZX130 ₋₇ with blade (optional)			ZX130LCN ₋₇					
	Boom type		Monoblock 2-Piece		Monoblock		2-Pi	2-Piece		Monoblock		2-Piece		
Shoe type	Shoe width (mm)	Arm length (m)	kg	kPa	kg	kPa	kg	kPa	kg	kPa	kg	kPa	kg	kPa
		2.10	13 600	43	14 200	44	14 800	46	15 200	48	13 800	41	14 300	42
	500	2.52	13 700	43	14 200	44	14 800	46	15 300	48	13 900	41	14 400	43
		3.01	13 800	43	14 300	45	14 900	47	15 300	48	13 900	41	14 400	43
		2.10	13 800	36	14 400	37	15 000	39	15 400	40	14 000	34	14 500	36
Triple grouser	600	2.52	13 900	36	14 400	37	15 000	39	15 500	40	14 100	35	14 600	36
9		3.01	14 000	36	14 500	38	15 100	39	15 600	41	14 200	35	14 600	36
		2.10	14 000	31	14 500	32	15 200	34	15 600	35	14 200	30	14 700	31
	700	2.52	14 100	31	14 600	32	15 300	34	15 700	35	14 300	30	14 800	31
		3.01	14 200	31	14 700	33	15 300	34	15 800	35	14 400	30	14 900	31
		2.10	13 500	42	14 000	43	14 600	45	15 100	47	-	-	-	-
Pad	Pad 500	2.52	13 600	42	14 100	44	14 700	46	15 200	47	-	-	-	-
		3.01	13 700	42	14 200	44	14 800	46	15 200	47	-	-	-	-

Including 0.52 m³ (ISO 7451 : 2007 heaped) bucket weight (410 kg) and counterweight (3 000 kg).

				ZX135US ₋₇				ZX135US ₋₇ with	blade (optional)
	Boom type		Monoblock		2-Piece		Monoblock		2-Piece	
Shoe type	Shoe width (mm)	Arm length (m)	kg	kPa	kg	kPa	kg	kPa	kg	kPa
		2.10	14 300	45	14 700	46	15 300	48	15 700	49
	500	2.52	14 300	45	14 800	46	15 400	48	15 800	50
		3.01	14 400	45	14 800	47	15 400	48	15 900	50
		2.10	14 500	38	14 900	39	15 500	41	16 000	42
Triple grouser	600	2.52	14 500	38	15 000	39	15 600	41	16 000	42
9		3.01	14 600	38	15 100	39	15 600	41	16 100	42
		2.10	14 700	33	15 200	34	15 700	35	16 200	36
	700	2.52	14 800	33	15 200	34	15 800	35	16 200	36
		3.01	14 800	33	15 300	34	15 900	36	16 300	37
		2.10	14 100	44	14 600	45	15 200	47	15 600	49
Pad	Pad 500	2.52	14 200	44	14 600	46	15 200	47	15 700	49
		3.01	14 300	44	14 700	46	15 300	48	15 700	49

Including 0.52 m^3 (ISO 7451 : 2007 heaped) bucket weight (410 kg) and counterweight (3 550 kg).

BASIC MACHINE WEIGHT AND COMPONENTS WEIGHT

Basic Machine Weight and Overall Width

Excluding front end attachment, fuel, hydraulic oil and coolant etc. Including counterweight.

		ZX130-7		ZX130 ₋₇ with b	olade (optional)	ZX130LCN-7	
Shoe Type	Shoe width (mm)	Weight (kg)	Overall width (mm)	Weight (kg)	Overall width (mm)	Weight (kg)	Overall width (mm)
	500	10 900	2 490	12 000	2 490	11 000	2 490
Triple grouser	600	11 100	2 590	12 200	2 590	11 300	2 590
	700	11 300	2 690	12 400	2 690	11 500	2 690
Pad	500	10 800	2 490	11 900	2 490	-	-

		ZX13	5US-7	ZX135US-7 with	blade (optional)
Shoe Type	Shoe width (mm)	Weight (kg)	Overall width (mm)	Weight (kg)	Overall width (mm)
	500	11 600	2 490	12 700	2 490
Triple grouser	600	11 900	2 590	12 900	2 590
	700	12 100	2 690	13 100	2 690
Pad	500	11 500	2 490	12 500	2 490

Components Weight

Unit: kg

		Offit. Ng
	ZX130-7 / ZX130LCN-7	ZX135US-7
Counterweight	3 000	3 550
Monoblock boom (with arm cylinder and boom cylinder)	1 260	1 330
2-Piece boom (with arm cylinder and boom cylinder)	1 750	1 720
Arm 2.10 m (with bucket cylinder)	530	530
Arm 2.52 m (with bucket cylinder)	610	610
Arm 3.01 m (with bucket cylinder)	680	680
Bucket ISO 7451 : 2007 0.52 m ³	410	410

BUCKET AND ARM DIGGING FORCE

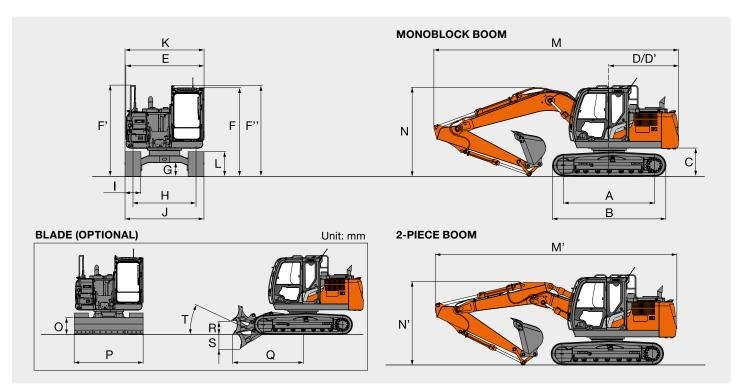
		ZX130-7 / ZX130LCN-	7		ZX135US-7	Unit: Kin
Arm length	2.10 m 2.52 m 3.01 m 2.10 m				2.52 m	3.01 m
Bucket digging force* ISO 6015 : 2006	104	104	104	104	104	104
Arm crowd force* ISO 6015 : 2006	77	69	61	77	69	61

^{*} At power boost

MEMO	

ZX130-7 / ZX130LCN-7

DIMENSIONS



Unit: mm

			Unit: mm
		ZX130-7	ZX130LCN-7
A Distance	e between tumblers	2 880	3 050
B Underca	arriage length	3 580	3 750
*1 C Counter	weight clearance	840	840
D Rear-end	d swing radius	2 190	2 190
D' Rear-end	d length	2 190	2 190
E Overall v	vidth of upperstructure	2 460	2 460
F Overall h	neight of cab	2 790	2 790
F' Overall h	neight of handrail	2 870	2 870
F" Overall h	neight of handrail (on cab)	2 870	2 870
*1 G Min. gro	ound clearance	410	410
H Track ga	auge	1 990	1 990
I Track sh	noe width	G 500	G 500
J Underca	arriage width	2 490	2 490
K Overall v	width	2 490	2 490
*1 L Track he	eight with triple grouser shoes	790	790
MONOBLO			
M Overall le	ength		
	n 2.10 m	7 700	7 700
With arm	n 2.52 m	7 700	7 700
With arm	n 3.01 m	7 710	7 710
N Overall h	neight of boom		
	n 2.10 m	2 670	2 670
With arm	n 2.52 m	2 800	2 800
*2 With arm	n 3.01 m	2 680	2 680
2-PIECE BO	OOM		
M' Overall le	enath		
	n 2.10 m	7 650	7 650
With arm	n 2.52 m	7 650	7 650
With arm	n 3.01 m	7 650	7 650
N' Overall h	neight of boom		
With arm		2 490	2 490
With arm		2 650	2 650
*2 With arm	n 3.01 m	2 610	2 610
O Blade he		600	600
P Blade w	idth	2 490	2 490
Q Distance	e between the front end of blade and the axis of rotation	2 540	2 540
R Blade m	naximum lifting	480	480
	naximum lowering	530	530
	oproach angle	23 °	23 °

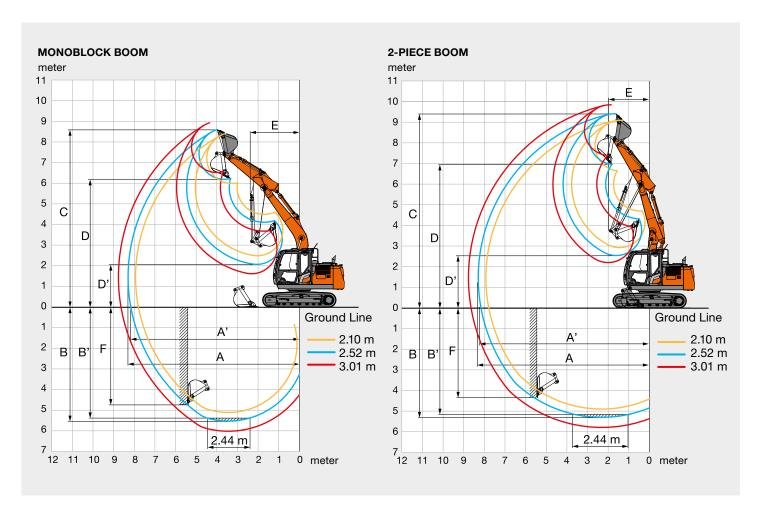
^{*1} Excluding track shoe lug

^{*2} The dimensions asterisked are for transport pin position

G: Triple grouser shoe

ZX130-7 / ZX130LCN-7

WORKING RANGES



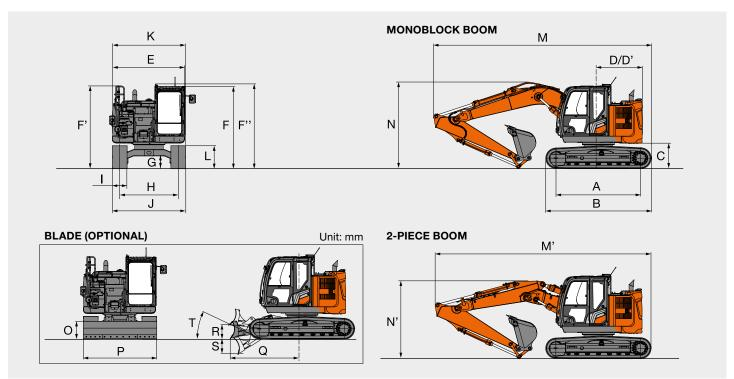
Unit: mm

	ZX130 ₋₇ / ZX130LCN ₋₇										
Front Type		Monoblock boom			2-Piece boom						
Arm length	2.10 m	2.52 m	3.01 m	2.10 m	2.52 m	3.01 m					
A Max. digging reach	7 940	8 300	8 770	7 930	8 300	8 780					
A' Max. digging reach (on ground)	7 800	8 170	8 650	7 800	8 180	8 660					
B Max. digging depth	5 120	5 540	6 030	4 910	5 310	5 800					
B' Max. digging depth for 2.44 m level	4 870	5 310	5 840	4 770	5 180	5 680					
C Max. cutting height	8 400	8 600	8 930	9 100	9 420	9 850					
D Max. dumping height	5 990	6 190	6 520	6 640	6 960	7 390					
D' Min. dumping height	2 490	2 070	1 610	2 920	2 540	2 200					
E Min. swing radius	2 380	2 400	2 620	1 780	1 850	2 040					
F Max. vertical wall digging depth	4 450	4 750	5 220	3 980	4 330	4 810					

Excluding track shoe lug

ZX135US-7

DIMENSIONS



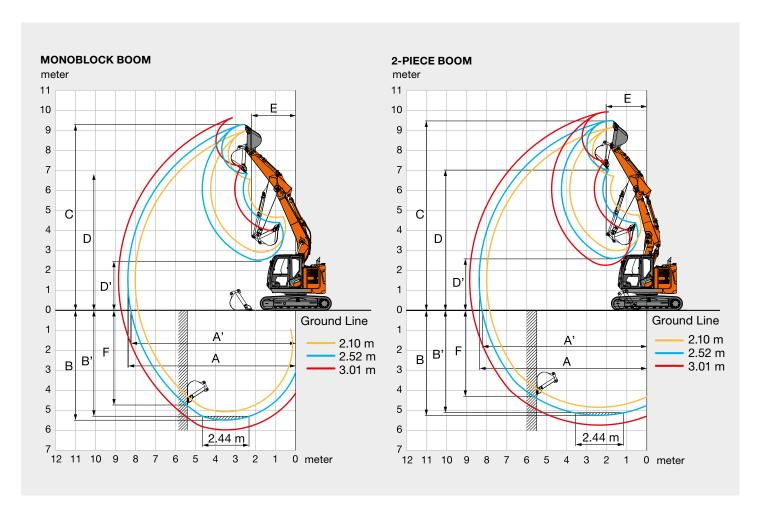
Unit: mm

ZX135US-7	
A Distance between tumblers 2 880	
B Undercarriage length 3 580	
*1 C Counterweight clearance 830	
D Rear-end swing radius 1 490	
D' Rear-end length	
E Overall width of upperstructure 2 480	
F Overall height of cab 2 790	
F' Overall height of handrail 2 810	
F" Overall height of handrail (on cab) 2 870	
*1 G Min. ground clearance 410	
H Track gauge	
I Track shoe width G 500	
J Undercarriage width 2 490	
K Overall width 2 490	
*1 L Track height with triple grouser shoes 790	
MONOBLOCK BOOM	
M Overall length	
With arm 2.10 m 7 370	
With arm 2.52 m 7 370	
With arm 3.01 m 7 400	
N Overall height of boom	
With arm 2.10 m 2 780	
With arm 2.52 m 2 930	
*2 With arm 3.01 m 2 850	
2-PIECE BOOM	
M' Overall length	
With arm 2.10 m 7 330	
With arm 2.52 m 7 310	
With arm 3.01 m 7 310	
N' Overall height of boom	
With arm 2.10 m 2 510	
With arm 2.52 m 2 660	
*2 With arm 3.01 m 2 600	
O Blade height 600	
P Blade width 2 490	
Q Distance between the front end of blade and the axis of rotation 2 430	
R Blade maximum lifting 460	
S Blade maximum lowering 540	
T Blade approach angle 26 °	

G: Triple grouser shoe

ZX135US-7

WORKING RANGES



Unit: mm

			ZX13	5US-7		
Front Type		Monoblock boom			2-Piece boom	
Arm length	2.10 m	2.52 m	3.01 m	2.10 m	2.52 m	3.01 m
A Max. digging reach	8 050	8 380	8 850	8 000	8 370	8 850
A' Max. digging reach (on ground)	7 900	8 240	8 720	7 850	8 230	8 720
B Max. digging depth	5 070	5 490	5 980	4 840	5 240	5 730
B' Max. digging depth for 2.44 m level	4 840	5 270	5 790	4 710	5 120	5 620
C Max. cutting height	9 010	9 290	9 680	9 160	9 480	9 910
D Max. dumping height	6 550	6 830	7 230	6 710	7 020	7 450
D' Min. dumping height	2 910	2 510	2 130	2 990	2 600	2 260
E Min. swing radius	2 100	2 190	2 540	1 850	1 930	2 100
F Max. vertical wall digging depth	4 410	4 710	5 170	3 920	4 270	4 750

Excluding track shoe lug

MACHINE CAPACITIES

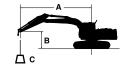
ZX130-7 / ZX130LCN-7

Notes: 1. Ratings are based on ISO 10567: 2007.

- Lifting capacity does not exceed 75% of tipping load with the machine on firm, level ground or 87% full hydraulic capacity.
 The load point is the center-line of the bucket pivot mounting pin on the arm.
- 4. *Indicates load limited by hydraulic capacity.
- 5.0 m = Ground.

For machine capacities, subtract installed attachment and quick hitch weight from machine capacities.

To determine lifting capacities, apply "Rating over-side or 360 degrees" machine capacities from the table and deduct weight of installed attachment and quick hitch. Optional feature may affect machine performance.



A: Load radius

B: Load point height

C: Machine capacity

ZX130-7 MONOBLOCK BOOM

Rating over-front Rating over-side or 360 degrees Unit : kg

	Load					Load	radius					At max, reach			
Conditions	point	1.5	m	3.0) m	4.5	m	6.0) m	7.5	m	A	i max. reach		
	height m	ů	₽	ů	₽	ů	₽	Ů	₽	Ů	∄	Ů	₽	meter	
Boom 4.60 m	4.5					*3 970	*3 970					*2 780	2 640	5.96	
Arm 2.10 m	3.0			*6 750	*6 750	*4 730	3 930	3 650	2 570			*2 750	2 250	6.52	
Counterweight	1.5					5 460	3 710	3 560	2 480			*2 890	2 110	6.71	
3 000 kg	0 (Ground)			*5 610	*5 610	5 290	3 560	3 490	2 420			3 090	2 150	6.54	
	-1.5	*4 880	*4 880	*8 820	6 430	5 250	3 520	3 480	2 410			3 480	2 410	6.00	
	-3.0			*7 210	6 550	*4 900	3 590					*4 180	3 180	4.95	
Boom 4.60 m	4.5					*3 560	*3 560	*3 330	2 630			*2 290	*2 290	6.36	
Arm 2.52 m	3.0			*5 890	*5 890	*4 340	3 950	3 640	2 560			*2 280	2 050	6.90	
Counterweight	1.5			*8 070	6 680	*5 320	3 710	3 540	2 460			*2 410	1 930	7.07	
3 000 kg	0 (Ground)			*6 490	6 360	5 260	3 530	3 450	2 380			*2 700	1 960	6.92	
	-1.5	*4 630	*4 630	*9 100	6 320	5 190	3 460	3 410	2 350			3 120	2 160	6.40	
	-3.0	*8 530	*8 530	*7 790	6 420	5 230	3 500					3 980	2 730	5.44	
Boom 4.60 m	6.0											*2 110	*2 110	5.97	
Arm 3.01 m	4.5					*3 080	*3 080	*3 130	2 660			*1 970	*1 970	6.88	
Counterweight	3.0			*4 890	*4 890	*3 890	*3 890	*3 440	2 580			*1 970	1 840	7.38	
3 000 kg	1.5			*7 670	6 830	*4 940	3 740	3 540	2 460	*2 230	1 750	*2 060	1 740	7.54	
	0 (Ground)			*7 100	6 360	5 260	3 520	3 430	2 360			*2 280	1 750	7.39	
	-1.5	*4 090	*4 090	*8 890	6 240	5 140	3 410	3 370	2 300			*2 700	1 900	6.92	
	-3.0	*7 150	*7 150	*8 340	6 290	5 140	3 420	3 400	2 330			3 370	2 310	6.04	
	-4.5			*6 030	*6 030	*3 710	3 570					*3 700	3 570	4.50	

ZX130LCN-7 MONOBLOCK BOOM

Rating over-front Rating over-side or 360 degrees Unit : kg

	Load					Load	radius					۸.	At max, reach			
Conditions	point	1.5	5 m	3.0) m	4.5	5 m	6.0) m	7.5	5 m] ^	t max. reacr	1		
	height m	Ů	₽	Ů	₽	Ů	₽	Ů	∷ ≕	Ů	₽	ů	⇔	meter		
Boom 4.60 m	4.5					*3 970	*3 970					*2 780	2 660	5.96		
Arm 2.10 m	3.0			*6 750	*6 750	*4 730	3 950	3 930	2 580			*2 750	2 270	6.52		
Counterweight	1.5					*5 620	3 730	3 840	2 500			*2 890	2 130	6.71		
3 000 kg	0 (Ground)			*5 610	*5 610	5 770	3 590	3 770	2 430			*3 250	2 170	6.54		
	-1.5	*4 880	*4 880	*8 820	6 470	5 720	3 550	3 760	2 430			3 760	2 430	6.00		
	-3.0			*7 210	6 590	*4 900	3 620					*4 180	3 200	4.95		
Boom 4.60 m	4.5					*3 560	*3 560	*3 330	2 640			*2 290	*2 290	6.36		
Arm 2.52 m	3.0			*5 890	*5 890	*4 340	3 970	*3 740	2 580			*2 280	2 070	6.90		
Counterweight	1.5			*8 070	6 720	*5 320	3 730	3 820	2 480			*2 410	1 940	7.07		
3 000 kg	0 (Ground)			*6 490	6 400	5 740	3 550	3 730	2 390			*2 700	1 970	6.92		
	-1.5	*4 630	*4 630	*9 100	6 360	5 660	3 480	3 700	2 360			*3 290	2 170	6.40		
	-3.0	*8 530	*8 530	*7 790	6 460	*5 290	3 520					*4 040	2 750	5.44		
Boom 4.60 m	6.0											*2 110	*2 110	5.97		
Arm 3.01 m	4.5					*3 080	*3 080	*3 130	2 680			*1 970	*1 970	6.88		
Counterweight	3.0			*4 890	*4 890	*3 890	*3 890	*3 440	2 590			*1 970	1 850	7.38		
3 000 kg	1.5			*7 670	6 870	*4 940	3 760	3 830	2 480	*2 230	1 760	*2 060	1 750	7.54		
	0 (Ground)			*7 100	6 400	5 740	3 540	3 710	2 370			*2 280	1 760	7.39		
	-1.5	*4 090	*4 900	*8 890	6 280	5 620	3 440	3 650	2 320			*2 700	1 920	6.92		
	-3.0	*7 150	*7 150	*8 340	6 330	*5 590	3 440	3 680	2 340			*3 620	2 330	6.04		
	-4.5			*6 030	*6 030	*3 710	3 600					*3 700	3 590	4.50		

ZX130-7 2-PIECE BOOM

Rating over-front Rating over-side or 360 degrees Unit : kg

	Load	Load radius										Λ.	t max. reach	
Conditions	point	1.5	5 m	3.0) m	4.5	5 m	6.0) m	7.5	5 m	A	i iliax. leacii	
	height m	ů	₽	ů	₽	ů	₽	ď	₽	Ů	₽	ů	₽	meter
2-Piece Boom	7.5											*4 560	*4 560	2.64
Arm 2.10 m	6.0			*4 810	*4 810	*4 210	4 180					*3 130	*3 130	4.86
Counterweight	4.5			*5 120	*5 120	*4 310	*4 220					*2 800	2 610	5.95
3 000 kg	3.0	*10 630	*10 630	*8 140	7 470	*4 820	*4 130	*3 660	2 590			*2 730	2 220	6.52
	1.5	*8 810	*8 810	*9 170	*7 220	5 580	4 090	3 620	2 520			*2 840	2 070	6.70
	0 (Ground)	*9 060	*9 060	*9 460	7 050	*5 600	3 850	3 520	2 420			3 070	2 110	6.54
	-1.5	*13 540	*13 540	*9 620	6 720	5 400	3 620					*3 150	2 370	5.99
	-3.0	*17 030	*17 030	*7 920	6 610	*3 720	3 570					*3 180	*3 180	4.68
2-Piece Boom	7.5			*4 160	*4 160							*3 300	*3 300	3.50
Arm 2.52 m	6.0			*3 840	*3 840	*3 840	*3 840					*2 530	*2 520	5.37
Counterweight	4.5			*3 900	*3 900	*4 030	*4 030	*3 220	2 640			*2 300	*2 300	6.37
3 000 kg	3.0	*10 600	*10 600	*7 020	*7 020	*4 500	4 120	*3 430	2 630			*2 270	2 010	6.90
	1.5	*10 620	*10 620	*9 160	7 240	*5 410	*4 000	3 610	2 550			*2 370	1 890	7.07
	0 (Ground)	*9 260	*9 260	*9 360	7 140	5 460	3 870	3 520	2 420			*2 620	1 910	6.92
	-1.5	*12 090	*12 090	*9 460	6 720	5 410	3 620	3 420	2 330			*3 080	2 120	6.41
	-3.0	*15 360	*15 360	*8 840	6 550	*4 900	3 500					*2 680	*2 680	5.36
2-Piece Boom	7.5											*2 640	*2 640	4.40
Arm 3.01 m	6.0					*3 300	*3 300					*2 150	*2 150	5.98
Counterweight	4.5					*3 460	*3 460	*3 080	2 710			*1 980	*1 980	6.89
3 000 kg	3.0			*4 540	*4 540	*4 180	4 120	*3 220	2 700			*1 960	1 800	7.38
	1.5	*11 190	*11 190	*8 800	*7 250	*4 990	3 990	*3 510	2 610	*2 250	1 720	*2 030	1 700	7.55
	0 (Ground)	*10 050	*10 050	*9 260	7 010	*5 430	3 920	*3 530	2 460			*2 220	1 710	7.40
	-1.5	*11 130	*11 130	*9 330	6 750	5 480	3 680	3 430	2 330			*2 590	1 860	6.93
	-3.0	*14 190	*14 190	*9 410	6 560	5 250	3 470	*2 560	2 290			*2 400	2 270	6.05
	-4.5	*11 670	*11 670	*5 300	*5 300							*4 940	*4 940	3.13

ZX130LCN-7 2-PIECE BOOM

Rating over-front Rating over-side or 360 degrees Unit : kg

	Load					Load	radius					At max. reach		
Conditions	point		m	3.0) m		m	6.0) m	7.5	m	^	i iliax. leacii	
	height m	ů	₽	Ů	₽	ů	₽	ď	₽	Ů	₽	ď	₽	meter
2-Piece Boom	7.5											*4 560	*4 560	2.64
Arm 2.10 m	6.0			*4 810	*4 810	*4 210	4 200					*3 130	*3 130	4.86
Counterweight	4.5			*5 120	*5 120	*4 310	4 240					*2 800	2 630	5.95
3 000 kg	3.0	*10 630	*10 630	*8 140	7 500	*4 820	4 150	*3 660	2 610			*2 730	2 230	6.52
	1.5	*8 810	*8 810	*9 170	7 260	*5 800	4 120	3 890	2 530			*2 840	2 090	6.70
	0 (Ground)	*9 060	*9 060	*9 460	7 090	5 940	3 870	3 800	2 430			*3 150	2 130	6.54
	-1.5	*13 540	*13 540	*9 620	6 770	5 890	3 640					*3 150	2 390	5.99
	-3.0	*17 030	*17 030	*7 920	6 650	*3 720	3 590					*3 180	*3 180	4.68
2-Piece Boom	7.5			*4 160	*4 160							*3 300	*3 300	3.50
Arm 2.52 m	6.0			*3 840	*3 840	*3 840	*3 840					*2 520	*2 520	5.37
Counterweight	4.5			*3 900	*3 900	*4 030	*4 030	*3 220	2 650			*2 300	*2 300	6.37
3 000 kg	3.0	*10 600	*10 600	*7 020	*7 020	*4 500	4 140	*3 430	*2 650			*2 270	2 030	6.90
	1.5	*10 620	*10 620	*9 160	7 260	*5 410	*4 000	*3 720	2 560			*2 370	1 900	7.07
	0 (Ground)	*9 260	*9 260	*9 360	7 180	*5 900	3 890	3 810	2 440			*2 620	1 930	6.92
	-1.5	*12 090	*12 090	*9 460	6 760	5 870	3 640	3 710	2 340			*3 080	2 130	6.41
	-3.0	*15 360	*15 360	*8 840	6 590	*4 900	3 520					*2 680	*2 680	5.36
2-Piece Boom	7.5											*2 640	*2 640	4.40
Arm 3.01 m	6.0					*3 300	*3 300					*2 150	*2 150	5.98
Counterweight	4.5					*3 460	*3 460	*3 080	2 730			*1 980	*1 980	6.89
3 000 kg	3.0			*4 540	*4 540	*4 180	*4 130	*3 220	2 710			*1 960	1 820	7.38
	1.5	*11 190	*11 190	*8 800	7 290	*4 990	4 000	*3 510	2 620	*2 250	1 730	*2 030	1 710	7.55
	0 (Ground)	*10 050	*10 050	*9 260	7 050	5 840	3 940	*3 780	2 480			*2 220	1 720	7.40
	-1.5	*11 130	*11 130	*9 330	6 790	*5 870	3 700	3 710	2 340			*2 590	1 880	6.93
	-3.0	*14 190	*14 190	*9 410	6 610	*5 660	3 500	*2 560	2 310			*2 400	2 290	6.05
	-4.5	*11 670	*11 670	*5 300	*5 300							*4 940	*4 940	3.13

MACHINE CAPACITIES

ZX135US-7

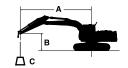
Notes: 1. Ratings are based on ISO 10567: 2007.

- 2. Lifting capacity does not exceed 75% of tipping load with the machine on firm, level ground or 87% full hydraulic capacity.

 3. The load point is the center-line of the bucket pivot mounting pin on the arm.
- 4. *Indicates load limited by hydraulic capacity.
- 5. 0 m = Ground.

For machine capacities, subtract installed attachment and quick hitch weight from machine capacities.

To determine lifting capacities, apply "Rating over-side or 360 degrees" machine capacities from the table and deduct weight of installed attachment and quick hitch. Optional feature may affect machine performance.



A: Load radius

B: Load point height

C: Machine capacity

ZX135US-7 MONOBLOCK BOOM

Rating over-front Rating over-side or 360 degrees Unit : kg

	Load	Load radius									۸.	t max. reach		
Conditions	point	1.5	5 m	3.0) m	4.5	m	6.0) m	7.5	5 m	_ A	max. reach	
	height m	Ů	₽	ů	₽	ů	₽	Ů	₽	Ů	₽	Ů	₽	meter
Boom 4.60 m	6.0					*4 130	3 640					*2 970	*2 970	5.01
Arm 2.10 m	4.5			*5 020	*5 020	*4 290	3 580	*3 120	2 240			*2 700	2 200	6.07
Counterweight	3.0			*7 460	6 270	*5 060	3 390	3 280	2 190			*2 670	1 870	6.62
3 550 kg	1.5					4 890	3 160	3 180	2 100			2 650	1 750	6.79
	0 (Ground)			*5 290	*5 290	4 730	3 010	3 110	2 040			2 710	1 790	6.61
	-1.5	*4 990	*4 990	*8 590	5 470	4 690	2 980	3 100	2 030			3 070	2 010	6.05
	-3.0			*6 630	5 600	*4 550	3 060					*3 790	2 690	4.98
Boom 4.60 m	6.0					*3 640	*3 640					*2 400	*2 400	5.50
Arm 2.52 m	4.5			*3 900	*3 900	*3 880	3 620	3 350	2 260			*2 230	1 970	6.48
Counterweight	3.0			*6 570	6 430	*4 690	3 410	3 270	2 190			*2 220	1 700	6.99
3 550 kg	1.5			*6 760	5 680	4 900	3 160	3 160	2 080			*2 340	1 590	7.15
	0 (Ground)			*6 100	5 380	4 700	2 980	3 070	2 000			2 470	1 610	6.98
	-1.5	*4 690	*4 690	*9 000	5 360	4 620	2 910	3 040	1 970			2 750	1 790	6.46
	-3.0	*8 580	*8 580	*7 340	5 470	4 670	2 960					3 530	2 290	5.47
Boom 4.60 m	6.0					*3 110	*3 110	*2 330	2 290			*2 060	*2 060	6.10
Arm 3.01 m	4.5					*3 400	*3 400	*3 320	2 290			*1 920	1 740	6.99
Counterweight	3.0			*5 230	*5 230	*4 240	3 470	3 290	2 200			*1 920	1 510	7.47
3 550 kg	1.5			*8 340	5 830	4 940	3 190	3 160	2 080	2 240	1 460	*2 010	1 420	7.62
	0 (Ground)			*6 600	5 370	4 690	2 970	3 050	1 970			2 220	1 440	7.46
	-1.5	*4 110	*4 110	*8 590	5 270	4 580	2 870	2 990	1 920			2 430	1 570	6.97
	-3.0	*7 170	*7 170	*8 030	5 330	4 590	2 870	3 020	1 950			2 980	1 920	6.07
	-4.5			*5 290	*5 290	*3 190	3 040					*3 180	3 030	4.51

ZX135US-7 2-PIECE BOOM

Rating over-front Rating over-side or 360 degrees Unit : kg

	Load	Load radius										At max. reach			
Conditions	point	1.5	5 m	3.0) m	4.5	5 m	6.0) m	7.5	5 m	_ ^	i iliax. reacii		
	height m	Ů	₽	Ů	₽	Ů	₽	Ů	∷ ≕	Ů	₽	Ů	₽	meter	
2-Piece Boom	7.5											*4 410	*4 410	2.86	
Arm 2.10 m	6.0			*4 780	*4 780	*4 280	3 690					*3 110	3 030	4.99	
Counterweight	4.5			*5 150	*5 150	*4 370	3 770	*3 130	2 220			*2 790	2 180	6.05	
3 550 kg	3.0	*10 980	*10 980	*8 560	6 700	*4 940	3 660	3 340	2 230			*2 740	1 840	6.60	
	1.5	*7 180	*7 180	*9 360	6 390	5 110	3 550	3 260	2 150			2 640	1 720	6.77	
	0 (Ground)	*8 830	*8 830	*9 700	6 070	5 100	3 300	3 150	2 050			2 710	1 760	6.59	
	-1.5	*13 340	*13 340	9 870	5 770	4 850	3 080	3 100	2 000			3 080	1 990	6.03	
	-3.0	*16 930	*16 930	*7 970	5 670	*3 700	3 040					*3 320	2 930	4.63	
2-Piece Boom	7.5			*4 270	*4 270							*3 230	*3 230	3.68	
Arm 2.52 m	6.0					*3 880	3 750					*2 510	*2 510	5.49	
Counterweight	4.5			*3 890	*3 890	*4 090	3 790	*3 300	2 290			*2 300	1 950	6.47	
3 550 kg	3.0			*7 380	6 710	*4 610	3 670	3 360	2 270			*2 270	1 670	6.98	
	1.5	*11 640	*11 640	*9 300	*6 400	5 090	3 600	3 290	2 180			*2 370	1 560	7.14	
	0 (Ground)	*8 880	*8 880	*9 590	6 150	5 120	3 320	3 160	2 050			2 460	1 580	6.97	
	-1.5	*11 850	*11 850	9 730	5 750	4 860	3 090	3 050	1 960			2 750	1 760	6.45	
	-3.0	*14 820	*14 820	*8 990	5 610	4 730	2 970					*2 700	2 320	5.36	
2-Piece Boom	7.5					*2 730	*2 730					*2 600	*2 600	4.56	
Arm 3.01 m	6.0					*3 300	*3 300	*2 420	2 280			*2 140	*2 140	6.10	
Counterweight	4.5					*3 480	*3 480	*3 110	2 370			*1 980	1 710	6.99	
3 550 kg	3.0			*4 740	*4 740	*4 270	3 700	*3 270	2 350			*1 960	1 490	7.47	
	1.5	*11 020	*11 020	*9 120	6 450	5 060	3 520	3 280	2 250	2 230	1 440	*2 030	1 390	7.62	
	0 (Ground)	*9 370	*9 370	9 500	6 300	4 950	3 370	3 200	2 100			2 210	1 400	7.46	
	-1.5	*10 840	*10 840	*9 580	5 780	4 920	3 130	3 060	1 960			2 420	1 540	6.97	
	-3.0	*13 830	*13 830	*9 640	5 610	4 700	2 940	*2 600	1 920			*2 380	1 900	6.07	
	-4.5											*6 650	*6 650	2.50	

EQUIPMENT

ENGINE	ZX130-7 / ZX130LCN-7	ZX135US-7
Aftertreatment device	•	•
Air cleaner double filters	•	•
Alternator 60 A	•	•
Auto idle system	•	•
Auto shut-down control	•	•
Belt auto tensioner	•	•
Cartridge-type engine oil filter	•	•
Cartridge-type fuel main filter	•	•
Cold fuel resistence valve	0	0
ConSite OIL (sensor)*	•	•
Dry-type air filter with evacuator valve (with air filter restriction indicator)	•	•
Dust-proof indoor net	•	•
ECO/PWR mode control	•	•
Electrical fuel feed pump	•	•
Engine oil drain coupler	•	•
Expansion tank	•	•
Fan guard	•	•
Fuel cooler	•	•
Fuel pre-filter with water separator	•	•
Isolation-mounted engine	•	•
Maintenance free pre-cleaner	0	0
Oil separator	•	•
Radiator, oil cooler and intercooler	•	•

HYDRAULIC SYSTEM		
Auto power lift	•	•
ConSite OIL (sensor)*	•	•
Control valve with main relief valve	•	•
Extra port for control valve	•	•
High mesh full flow filter	•	•
Restriction indicator for full flow filter	0	0
Hose rupture valve for arm cylinder	•	•
Hose rupture valve for boom cylinder	•	•
Pilot filter	•	•
Power boost	•	•
Suction filter	•	•
Variable reliefvalve for breaker and crusher	•	•
Work mode selector	•	•

CAB	ZX130-7 / ZX130LCN-7	ZX135US-7
All-weather sound suppressed steel cab	•	•
Auto control air conditioner	•	•
AUX function lever (breaker assist)	0	0
Bluetooth® integrated DAB+radio	•	•
Console height adjuctment	•	•
Control lever auto-lock	•	•
CRES VII (center pillar reinforced structure) cab	•	•
Cab with P5A glass and roof wiper	0	0
Drink holder with hot and cool function	•	•
Electric double horn	•	•
Engine shut-off switch	•	•
Equipped with reinforced,		_
tinted (green color) glass windows		
Evacuation hammer	•	•
Floor mat	•	•
Footrest	•	•
Front window washer (2 points)	•	•
Glove compartment	•	•
Hands-free calling device	•	•
Hot and cool box	•	_
Intermittent windshield wipers	•	•
Key cylinder light	•	•
Laminated round glass window	0	0
LED room light	•	•
Magazine rack	•	•
OPG front guard Level II (ISO 10262 : 1998) compliant	0	0
OPG top guard Level I (ISO 10262 : 1998) compliant	•	•
OPG top guard Level II (ISO 10262 : 1998) compliant	0	0
Pilot shut-off lever	•	•
Power outlet 12 V and 24 V	•	•
Push button low idle	•	•
Rain guard (without OPG front guard)	•	•
Rear tray	•	•
Retractable seat belt	•	•
ROPS (ISO 12117-2 : 2008) compliant cab	•	•
Rubber radio antenna	•	•
Seat : air suspension seat with heater	•	•
Seat adjustment part : backrest, armrest, height and angle, slide forward / back	•	•
Seat belt reminder	•	•
Short wrist control levers	•	•
Smartphone holder	•	•
Sunscreen roller type	_	
(multi-use front or side and rear window)	0	0
Transparent roof with slide curtain	•	•
5V USB power supply	•	
Windows on front upper lower	•	_
Windows on front, upper, lower and left side can be opened	•	•
2 speakers	•	•
4 fluid-filled elastic mounts	•	•
8 inch monitor	•	•

^{*}Engine oil and hydraulic oil monitoring sensor.

MONITOR SYSTEM	ZX130-7 / ZX130LCN-7	ZX135US-7
Alarms: overheat, engine warning, engine oil pressure, alternator, minimum fuel level, hydraulic filter restriction, air filter restriction, work mode, overload, etc	•	•
Alarm buzzers: overheat, engine oil pressure, overload, etc	•	•
Display of meters: water temperature, hour, fuel rate, clock, etc	•	•
Other displays: work mode, auto-idle, glow, rearview monitor, operating conditions, etc	•	•
35 languages selection	•	•

LIGHTS		
Additional boom LED light with cover	0	0
Additional cab roof front LED lights	0	0
Additional cab roof rear LED light	0	0
LED lights for camera (side and rear view camera)	0	0
Rotating lamp	0	0
2 working LED lights	•	•

UPPER STRUCTURE		
Aerial Angle® (270-degree view camera system)	•	•
Batteries 2 x 74 Ah	•	•
Battery disconnect switch	•	•
Cab top handhold	•	•
Body top handrail	•	•
Counterweight 3 000 kg	•	_
Counterweight 3 550 kg	_	•
Electric fuel refilling pump with auto stop and filter	•	•
Fuel level float	•	•
Hydraulic oil level gauge	•	•
Lockable fuel refilling cap	•	•
Lockable machine covers	•	•
Lockable tool box	•	•
Platform handrail	•	•
Side view mirror (right and left)	•	•
Skid-resistant plates	•	•
Swing parking brake	•	•
Undercover	•	•

● : Standard equipment O : Optional equipment — : Not applicable		
UNDERCARRIAGE	ZX130-7 / ZX130LCN-7	ZX135US-7
Bolt-on sprocket	•	•
Blade 2 490 mm, 2 690 mm	0/-	0
Greasing type track adjuster	•	•
Reinforced track links with pin seals	•	•
Shoe: 500 mm pad crawler	0	0
Shoe: 500 mm triple grouser	•	•
Shoe: 600, 700 mm triple grouser	0	0
Towing hole for light weight object	•	•
Track undercover	•	•
Travel direction mark on track frame	•	•
Travel motor covers	•	•
Travel parking brake	•	•
Upper and lower rollers	•	•

1 track guard (each side)
2 track guards (each side)
4 tie down brackets

FRONT ATTACHMENTS		
Arm tip remote lubrication	•	•
Casted bucket link A	•	•
Centralized lubrication system	•	•
Dirt seal on all bucket pins	•	•
Flanged pin	•	•
HN bushing	•	•
Lower arm reinforcement	0	0
Reinforced bucket link B	0	0
Reinforced resin thrust plate	•	•
STD bucket Link B	•	•
WC (tungsten-carbide) thermal spraying	•	•
Welded bucket link A with welded hook	0	0

•

ATTACHMENTS		
Accessories for 2 speed selector	0	0
Additional pump or PTO valve	0	0
Assist piping	0	0
Breaker and crusher piping	•	•
Pilot accumulator	•	•

MISCELLANEOUS		
ConSite	0	0
Global e-service	•	•
Onboard information controller	•	•
Standard tool kit	•	•

Standard and optional equipment may vary by country, so please consult your Hitachi dealer for details.

Prior to operating this machine, including satellite communication system, in a country other than a country of its intended use, it may be necessary to make modifications to it so that it complies with the local regulatory standards (including safety standards) and legal requirements of that particular country. Please do not export or operate this machine outside the country of its intended use until such compliance has been confirmed. Please contact your Hitachi dealer in case of questions about compliance.

These specifications are subject to change without notice.

Illustrations and photos show the standard models, and may or may not include optional equipment, accessories, and all standard equipment with some differences in color and features. Before use, read and understand the Operator's Manual for proper operation.