## **HITACHI**

Reliable solutions

## ZAXIS140W



## **HYDRAULIC EXCAVATOR**

Model code: ZX140W-6

Engine rated power: 105 kW (ISO14396)
Operating weight: 14 600 – 16 900 kg
Bucket ISO heaped: 0.19 – 0.66 m<sup>3</sup>

## ZX140W-6. NO COMPROMISE

The ZX140W-6 incorporates unique industry-leading Hitachi technology, but without compromising on its user-friendly appeal. The result is the ultimate universal working machine, exceptionally versatile, and easy to use and manoeuvre around a variety of job sites.

Hitachi wheeled excavators have built upon the success of the company's crawler models, sharing the same qualities of high-quality engineering, reliability and durability. The ZX140W-6 offers excellent stability, powerful travel and swing forces, and impressive lifting capacity.











8. DEFINITION OF DURABILITY



10. INCREDIBLE VERSATILITY



## DEMAND PERFECTION

Designed with more than 100 updates, from tiny seals and 0-rings to the reinforcement of the upper structure, boom and arm system, and incorporating new engines with Stage IV technology, the ZX140W-6 has been developed to perfection.

All of these improvements – large and small – combine to provide greater durability, better performance and increased efficiency, with the overall aim being to lower the total cost of ownership.



**High quality**Only the best design elements and materials.



Incredible versatility
Tilt and rotary tilt modes
complete the attachment
support system.





Ultimate durability
Solid and relia

Solid and reliable undercarriage, modular in design.

HITACHI



## **Optimum** performance

Remote monitoring with Global e-Service online application.



## **User-friendly**

Easily accessible cab with step and wide entry.



## Low emissions

SCR and DPF systems reduce exhaust gas emissions.



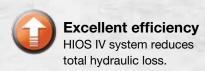
## **Enhanced** productivity

9% higher productivity thanks to new larger engine.



## **Easy** maintenance Convenient and

wide-opening engine cover.

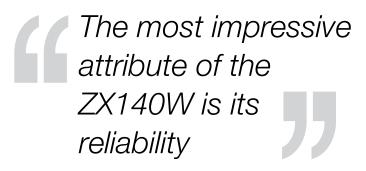




## Improved travel speed 35% faster acceleration

(0-30km/hr).





János Rozsnyai, Chief Engineer, Duna Aszfalt

# A RECORD FOR RELIABILITY

Hitachi has a proven track record for manufacturing reliable machines. Like all Zaxis-6 wheeled excavators, the ZX140W-6 is renowned for its optimum levels of performance and availability. It will operate with exceptional efficiency across a variety of job sites – all day, every day – and is easy to maintain to minimise downtime.

### Easy maintenance

The lightweight split-type engine hood opens widely for convenience. It provides easy access to the engine compartment and after-treatment device for routine maintenance.

## **User-friendly fuel filter**

The main fuel filter screws into place on the ZX140W-6. This makes it easier to replace and ensures that dust is prevented from entering the fuel circuit during routine maintenance procedures.

## More efficient cooling

The expansion tank is mounted on top of the engine's cooling system. This revised position means that the air can be completely removed and prevents the engine parts from overheating.

## **Durable hydraulic connection**

A rubber hose fitted with a flange has been incorporated into the design of the hydraulic return pipes. These enhance the reliability of the system and reduce the risk of oil leaks.



Easy access to the engine compartment.







The Zaxis-6 prototype was tested extensively in six countries: The Netherlands, Belgium, Germany, Norway, Sweden and Italy.



# DEFINITION OF DURABILITY

The most important factor for users and owners of construction equipment is that it works, every time. High levels of availability are linked to the durability of the ZX140W-6, which has been designed with robust features and components to operate reliably, even in difficult working environments.





Reinforced for safer working environment.

## Strong front attachment

The brackets on the boom end and foot are equipped with bushings to withstand working for long periods in tough environments. The robust chassis adds to the durability of the ZX140W-6.

## **Greater protection**

The blade cylinder cover is larger on the ZX140W-6 than the previous model. The outrigger's cylinder cover has also been

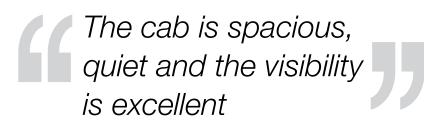
reinforced. This enhances the reliability of both components.

### High ground clearance

The ZX140W-6 utilises an integrated transmission axle for efficient power transmission. The transmission unit is also installed over the axle to reduce damage caused by hitting unexpected obstacles.







Daniel Karlsson, operator, Transschakt

# INCREDIBLE VERSATILITY

The ZX140W-6 is ideal for working in urban areas, particularly on roads and surfaces that can be damaged by crawler excavators. This popular model among the wheeled excavator range can be used for smaller tasks in a supporting role on bigger sites, but is also versatile enough to be the primary machine for smaller companies.

## **Greater flexibility**

The rotary tilt and tilt modes are included within the attachment support system on the ZX140W-6. These and nine other modes can be registered on the monitor for the easy fitment of attachments to increase versatility.

#### **Power boost**

The tried-and-tested power-boost feature has 10% more capacity than the ZX140W-3. This increases the capability of the ZX140W-6 to deliver an enhanced level of excavating performance and lifting power.

## **Reduced maintenance**

The counterweight has been redesigned and features LEDs in the tail lights. These not only provide better visibility in poor light, but also require less maintenance, which helps to reduce costs.

## **Excellent visibility**

The cab of the Zaxis-6 wheeled excavator offers excellent visibility. It features a small steering column and a monitor positioned within the right pillar, so not to obscure the operator's view of the job site.



Two tilt modes add to the versatility of the ZX140W-6.







Comments from customers and Hitachi personnel are reported at monthly product improvement meetings, held at Tsuchiura Works in Japan, to help maintain quality standards.



## UNQUESTIONABLE QUALITY

The inherent quality of the ZX140W-6 is evident from its exceptional performance on the job site and reflected by the superior materials used in the cab. It is also guaranteed as every model is rigorously checked before delivery for the highest possible standards of safety and reliability.



Ergonomic controls contribute to the ultimate workspace.

## **Superior cooling performance**

The upper structure benefits from high-quality sealant (around the cooling package) and acoustic materials to eliminate any deterioration caused by heat. These ensure the long-term cooling and low-noise acoustic performance of the ZX140W-6.

#### **Excellent weather resistance**

The in cab console has been sculpted in highly durable AES-grade resin. This ensures superior weather resistance and ultimately prevents the sun's ultraviolet rays from damaging the console.

## **Reduced emissions**

Hitachi has developed a selective catalytic reduction (SCR) system that injects urea into exhaust gas to reduce nitrogen oxide from emissions. This cutting-edge technology not only helps the environment, but also complies with EU Stage IV emission regulations. The ZX140W-6 is also fitted with a DPF system that further reduces exhaust gas emissions.

## **Ultimate comfort**

A fully adjustable seat, spacious cab, ergonomic controls and advanced music system all contribute to the ultimate working environment.

## Safety at work

The ZX140W-6 has been fitted with a high-spec rollover protective structure-compliant (ROPS) and centre pillar reinforced structure (CRES V) cab. The pressurised cab is designed to protect the operator from the penetration of dust and potential job site risks.





Burkhard Janssen, General Manager Product Management & Engineering, Hitachi Construction Machinery (Europe) NV

# STRENGTH IN TECHNOLOGY

The ZX140W-6 is a typical example of Hitachi's advanced technological approach to meet the needs of the construction industry with its reliable solutions. The innovative wheeled excavator incorporates several technological features designed to enhance efficiency, improve performance and reduce the total cost of ownership.

## **Greater productivity**

The ZX140W-6 is equipped with a powerful new engine, which helps to boost productivity by 9% with the same level of fuel consumption as the Zaxis-5 model. HIOS IV technology reduces hydraulic loss, which results in excellent efficiency.

## **User-friendly functionality**

A large seven-inch multi-function LCD monitor provides a wide range of useful technical information. With multi-lingual support in up to 32 languages, it enables operators to check the machine's status and settings at a glance.

### Remote monitoring

Global e-Service allows owners to monitor their fleets remotely via Owner's Site (24/7 online access) and ConSite (an automatic monthly report). These help to maximise efficiency, minimise downtime and improve overall performance.

## **Fewer emissions**

The ZX140W-6 has a diesel oxidation catalyst (DOC), urea mixing pipe, SCR system and silencer, as well as a DPF. This advanced technology helps to reduce emissions and noise levels.

## Advanced audio system

The AM/FM radio is accessible from the monitor and an auxiliary socket – for devices such as MP3 players – is linked to the sound system. This choice of entertainment helps to provide an enjoyable – and productive – working environment.





9% increase in productivity thanks to the new larger engine.

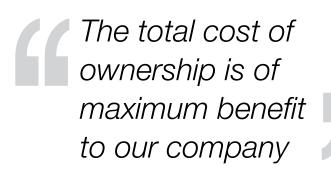


The LCD monitor shows the machine's status and settings.



The SCR system reduces emissions and noise levels.





Peter Kögel, Member of the Management Board, Kögel Bau GmbH & Co. KG

# REDUCING THE TOTAL COST OF OWNERSHIP



Hitachi has created the Support Chain after-sales programme to ensure optimum efficiency, as well as minimal downtime, reduced running costs and high resale values.

### Global e-Service

Hitachi has developed two remote monitoring systems as part of its Global e-Service online application. Owner's Site and ConSite are an integral part of the excavator, which sends operational data daily via GPRS or satellite to www.globaleservice.com. This allows immediate access to the Owner's Site, and the vital information that is required for support on job sites.

Comparing the ratio of operating and non-operating hours helps to enhance efficiency. Effective management of maintenance programmes helps to maximise availability. Running costs can also be managed by analysing the fuel consumption. The location and movements of each machine are clearly displayed for essential planning.

An automatic service report – ConSite – sends a monthly email summarising the information from Global e-Service for each machine. This includes: daily working hours and fuel consumption data; statistics on the operating mode ratio, plus a comparison for fuel consumption/efficiency, and CO<sub>2</sub> emissions.

### **Technical support**

Each Hitachi service technician receives full technical training from HCME in Amsterdam. These sessions provide access to the same technical knowledge available within the Hitachi quality assurance departments and design centres. Technicians combine this global expertise with the local language and culture of the customer to provide the highest level of after-sales support.

## Extended warranty and service contracts

Every new Hitachi Zaxis-6 model is covered by a full manufacturer's warranty. For



extra protection – due to severe working conditions or to minimise equipment repair costs – Hitachi dealers offer a unique extended warranty called HELP (Hitachi Extended Life Program) and comprehensive service contracts. These can help to optimise the performance of each machine, reduce downtime and ensure higher resale values.

### **Parts**

Hitachi offers a wide range and a high availability of parts dispatched from the

 $53,000 \, \text{m}^2$  HCME European Parts Depot in The Netherlands.

- Hitachi Genuine Parts: allow machines to work for longer, with lower running and maintenance costs.
- Hitachi Select Parts and 2Genuine Parts: especially for older machines, they cost less, are of proven quality and come with the manufacturer's warranty.
- Performance Parts: to cope with highly demanding conditions, they have been engineered for greater durability, better performance or longer life.
- Remanufactured components: offering an economically viable solution, they are the best option when preventative replacements are required.

Whatever the choice, the renowned quality of Hitachi construction machinery is assured.





EH dump trucks

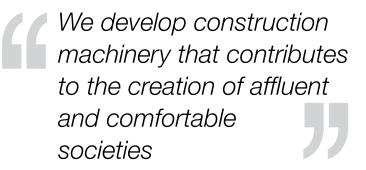


EX ultra-large excavators



ZW wheel loaders





Yuichi Tsujimoto, HCM President

## BUILDING A BETTER FUTURE

Established in 1910, Hitachi, Ltd. was built upon a founding philosophy of making a positive contribution to society through technology. This is still the inspiration behind the Hitachi group's reliable solutions that answer today's challenges and help to create a better world.

Hitachi, Ltd. is now one of the world's largest corporations, with a vast range of innovative products and services. These have been created to challenge convention, improve social infrastructure and contribute to a sustainable society.



Mini excavators

Hitachi Construction Machinery Co., Ltd. (HCM) was founded in 1970 as a subsidiary of Hitachi, Ltd. and has become one of the world's largest construction equipment suppliers. A pioneer in producing hydraulic excavators, HCM also manufactures wheel loaders, rigid dump trucks, crawler cranes and special application machines at state-of-the-art facilities across the globe.

Incorporating advanced technology, Hitachi construction machinery has a reputation for the highest quality standards. Suitable for a wide range of industries, it is always

hard at work around the world – helping to create infrastructure for a safe and comfortable way of living, developing natural resources and supporting disaster relief efforts.

Hitachi Zaxis excavators are renowned for being reliable, durable and versatile – capable of delivering the highest levels of productivity under the most challenging of conditions. They are designed to provide owners with a reduced total cost of ownership, and operators with the ultimate level of comfort and safety.

## **SPECIFICATIONS**

ENGINE	
Model	DEUTZ TCD4.1L4
Type	4-cycle water-cooled, common rail direct injection
Aspiration	Turbocharged with waste gate, intercooled, cooled EGR
Aftertreatment	DOC and DPF and SCR system
No. of cylinders	4
Rated power	
IISO 14396	105 kW at 2 000 min-1
ISO 9249, nett	100 kW at 2 000 min <sup>-1</sup>
SAE J1349, net	100 kW at 2 000 min <sup>-1</sup>
Maximum torque	550 Nm at 1 600 min <sup>-1</sup>
Piston displacement	4.038 L
Bore and stroke	101.0 mm x 126.0 mm
Batteries	2 x 12 V / 93 Ah

## HYDRAULIC SYSTEM

Hyd		

Main pumps	2 variable displacement axial piston pumps
Maximum oil flow	2 x 117 L/min
Pilot pump	1 gear pump
Maximum oil flow	23.4 L/min
Steering pump	1 gear pump
Maximum oil flow	23.5 L / min

#### **Hydraulic Motors**

Travel	1 variable displacement axial piston motor
Swing	1 axial piston motor

## **Relief Valve Settings**

Implement circuit	34.3 MPa
Swing circuit	32.4 MPa
Travel circuit	35.3 MPa
Pilot circuit	3.9 MPa
Power boost	36.3 MPa

#### **Hydraulic Cylinders**

	Quantity	Bore	Rod diameter
Boom (Monoblock boom)	2	105 mm	70 mm
Boom * (2-piece boom)	2	105 mm	75 mm
Arm	1	115 mm	80 mm
Bucket	1	100 mm	70 mm
Positioning *	1	145 mm	90 mm

<sup>\*:</sup> For 2-piece boom

### UPPERSTRUCTURE

#### **Revolving Frame**

D-section frame for resistance to deformation.

## **Swing Device**

Axial piston motor with planetary reduction gear is bathed in oil. Swing circle is single-row. Swing parking brake is spring-set/hydraulic-released disc type.

Swing speed	11.9 mir
Swing torque	34 kNm

#### Operator's Cab

Independent spacious cab, 1 005 mm wide by 1 675 mm high, conforming to ISO\* Standards.

### UNDERCARRIAGE

Wheeled type undercarriage. The frame is of welded, stress-relieved structure.

Drive system: 2 speed power shift transmission and variable displacement axial piston type travel motor.

Travel speed (forward and reverse)

0 to 2.7 km / h : Rear blade only

spec

 Low speed range
 0 to 8.6 km / h

 High speed range
 0 to 35 km / h

 Maximum traction force
 102 kN

74 kN : Rear blade only spec

50% (26 degree) : Rear blade only

spec

Min. turning radius...... 6 800 mm

6 600 mm : Rear blade only spec

Axle:

All-wheel drive.

The front axle can be locked hydraulically in any position.

Oscillating front axle..... ± 7°

#### Brakes system:

Maintenance free wet-disc brakes on axle are standard.

Fully hydraulic service brake system

## **SOUND LEVEL**

Sound level in cab according to ISO 6396	LpA 71 dB(A)
External sound level according to ISO 6395 and	
EU Directive 2000/14/EC	LwA 100 dB(A)

## **SERVICE REFILL CAPACITIES**

Fuel tank
Engine coolant
Engine oil
Swing device
Transmission
Front differential gear (STD axle / Rear blade spec axle)
Rear differential gear (STD axle / Rear blade spec axle) 11.8 L / 11.2 L
Hub reduction gear
Front axle (STD axle / Rear blade spec axle)2 x 2.5 L / 2 x 2.4 L
Rear axle (STD axle / Rear blade spec axle)2 x 2.5 L / 2 x 2.4 L
Hydraulic system
Hydraulic tank84.0 L
DEF/AdBlue® tank

<sup>\*</sup> International Organization for Standardization

## WEIGHTS

## **Operating Weight**

Arm length Stabilization	Monoblock	2-Piece	
	Stabilization	kg	kg
	Rear Blade	14 600	15 000
2.10 m	Rear Outrigger	15 300	15 600
2.10111	Outrigger and Blade	16 100	16 500
	Front and Rear Outrigger	16 400	16 700
2.52 m	Rear Blade	14 700	15 100
	Rear Outrigger	15 300	15 700
	Outrigger and Blade	16 100	16 500
	Front and Rear Outrigger	16 400	16 800
	Rear Blade	14 800	15 100
3.01 m	Rear Outrigger	15 400	15 700
3.01 111	Outrigger and Blade	16 200	16 600
	Front and Rear Outrigger	16 500	16 900

Including 0.50 m² (ISO heaped), bucket weight (420 kg) and counterweight (2 800 kg).

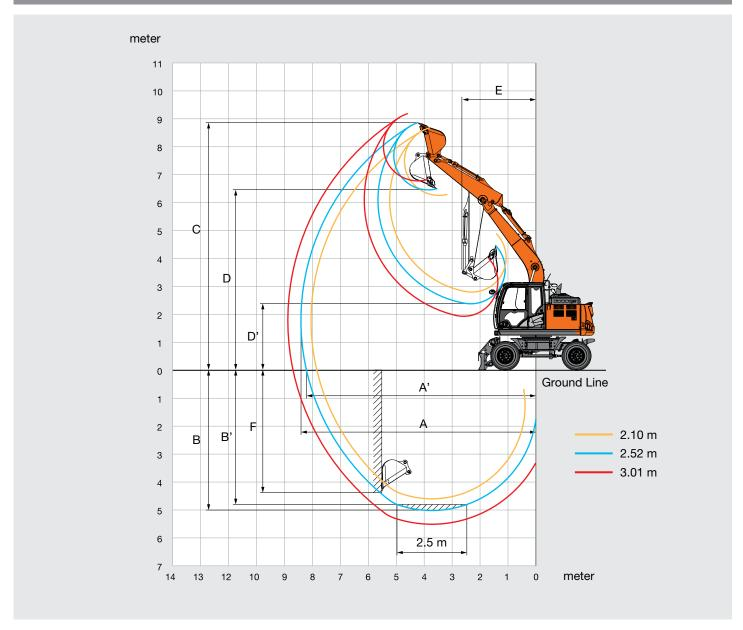
## BUCKET AND ARM DIGGING FORCE

	ZAXIS 140W		
Arm length	2.10 m	2.52 m	3.01 m
Bucket digging force* ISO	104 kN		
Bucket digging force* SAE : PCSA	91 kN		
Arm crowd force* ISO	77 kN	69 kN	61 kN
Arm crowd force* SAE : PCSA	74 kN	67 kN	60 kN

<sup>\*</sup> At power boost

## **SPECIFICATIONS**

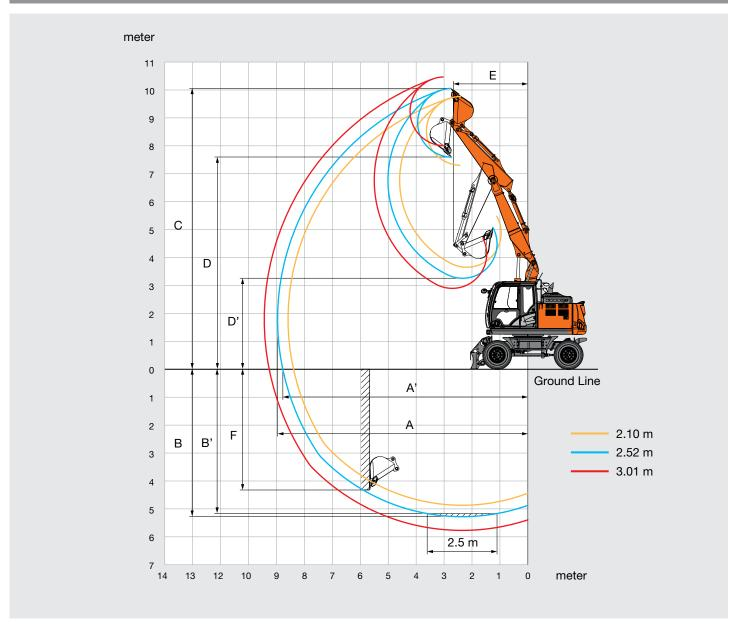
## WORKING RANGES: MONOBLOCK BOOM



Unit: mm

		ZAXIS 140W								
		Monoblock boom								
Arm length	2.10 m	2.52 m	3.01 m							
A Max. digging reach	8 040	8 410	8 870							
A' Max. digging reach (on ground)	7 840	8 210	8 690							
B Max. digging depth	4 610	5 030	5 520							
B' Max. digging depth for 2.5 m level	4 380	4 830	5 340							
C Max. cutting height	8 660	8 850	9 160							
D Max. dumping height	6 240	6 440	6 760							
D' Min. dumping height	2 790	2 370	1 920							
E Min. swing radius	2 610	2 650	2 910							
F Max. vertical wall digging depth	4 110	4 520	4 990							

## WORKING RANGES: 2-PIECE BOOM



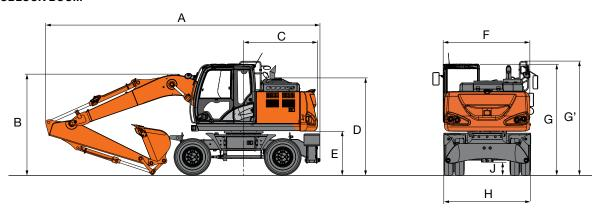
Unit: mm

		ZAXIS 140W								
		2-Piece boom								
Arm length	2.10 m	2.52 m	3.01 m							
A Max. digging reach	8 580	8 960	9 430							
A' Max. digging reach (on ground)	8 390	8 780	9 260							
B Max. digging depth	4 870	5 290	5 770							
B' Max. digging depth for 2.5 m level	4 760	5 180	5 670							
C Max. cutting height	9 750	10 040	10 450							
D Max. dumping height	7 290	7 570	7 990							
D' Min. dumping height	3 640	3 250	2 890							
E Min. swing radius	2 520	2 670	3 040							
F Max. vertical wall digging depth	3 970	4 330	4 790							

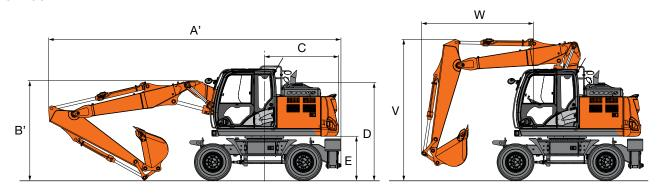
## **SPECIFICATIONS**

## DIMENSIONS

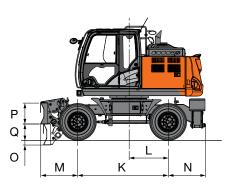
## MONOBLOCK BOOM



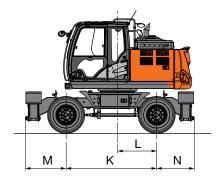
## 2-PIECE BOOM



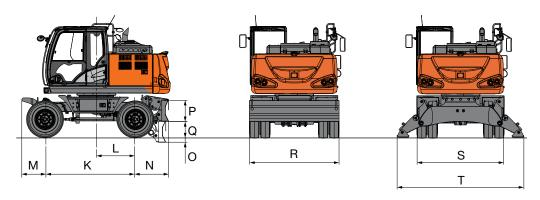
## FRONT BLADE AND REAR OUTRIGGER



## FRONT AND REAR OUTRIGGER



## **REAR BLADE**



## DIMENSIONS

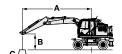
						Unit: mm
		Rear BL	Rear O/R	Front BL Rear O/R	Front O/R Rear BL	Front and Rear O/R
A	Overall length (with monoblock boom)					
	Arm 2.10 m	7 690	7	730	7 690	7 730
	Arm 2.52 m	7 730		770	7 730	7 770
	Arm 3.01 m	7 710		750	7 710	7 750
	Overall length			100		1.100
А	(with 2-piece boom)					
	Arm 2.10 m	8 190		230	8 190	8 230
	Arm 2.52 m	8 200		240	8 200	8 240
	Arm 3.01 m	8 170	8	210	8 170	8 210
В	Overall height of boom (with monoblock boom)					
	Arm 2.10 m			2 860		
	Arm 2.52 m			2 950		
	Arm 3.01 m			3 240		
B'	Overall height of boom (with 2-piece boom)					
	Arm 2.10 m			3 000		
	Arm 2.52 m			3 110		
	Arm 3.01 m			3 350		
С	Rear-end swing radius			2 120		
D	Engine cover height			2 710		
Е	Counterweight clearance			1 215		
F	Overall width of upper structure			2 480		
G	Overall height of cabin			3 130		
G'	Overall height of handrail			3 220		
Н	Overall width tires	2 550		2	490	
J	Min. ground clearance	300	320	3	00	320
K	Wheel base			2 550		
_L	Swing-centre to rear axle			1 100		
_M	Front overhang		555	1 055		150
N	Rear overhang	945	1	060	965	1 060
	Max. blade lower	145	-		45	-
P	Height of blade	590	-		90	-
_Q 	Max. blade raise	445	-		45	-
 	Overall width of blade	2 530	-		530	-
	Overall width of O/R retract	-			470	
_T	Overall width O/R extend	-		3;	380	
V	Overall height of boom (travelling)					
	Arm 2.10 m			4 000		
	Arm 2.52 m			4 000		
	Arm 3.01 m			3 750		
W	Front overhang (travelling)					
	Arm 2.10 m			2 870		
	Arm 2.52 m			3 090		
	Arm 3.01 m			4 890		

Transportation dimensions are A (A') , B (B') , H (without blade) or A (A') , B (B') , R (with blade).

## LIFTING CAPACITIES

- Notes: 1. Ratings are based on ISO 10567.
- Ratings are based on ISO 10567.
   Lifting capacity does not exceed 75% of tipping load with the machine on firm, level ground or 87% full hydraulic capacity.
   The load point is the center-line of the bucket pivot mounting pin on the arm.
   \*Indicates load limited by hydraulic capacity.
   Each value with Rear blade up over the Front-axle side and each value with Rear blade down over the Rear-axle side respectively, and value in optimal position with positioning cylinder.
   0 m = Ground.

For lifting capacities, subtract bucket and quick hitch weight from lifting capacities without bucket.



A: Load radius B: Load point height C: Lifting capacity

	W MONOBLOCK BOOM, ARM 2.52 M, 2 800					radius						Unit :
	Stabilization	1.5	5 m	3.0	) m	4.5	m	6.0	) m	At	max. rea	.cn
		ů	₽	ů	₽	ů	₽	ů	₽	ů	₽	mete
	Rear blade up (over front)					*3 560	*3 560			*2 440	*2 440	
	Rear blade down (over rear)					*3 560	*3 560			*2 440	*2 440	
0.0	Rear outrigger down (over rear)					*3 560	*3 560			*2 440	*2 440	
6.0 m	Front outrigger and rear blade down (over rear)					*3 560	*3 560			*2 440	*2 440	5.73
	Front blade and rear outrigger down (over rear)					*3 560	*3 560			*2 440	*2 440	
	4 outrigger down (over rear)					*3 560	*3 560			*2 440	*2 440	
	Rear blade up (over front)					*3 950	3 600	*3 730	2 310	*2 310	1 960	
	Rear blade down (over rear)					*3 950	*3 950	*3 730	2 620	*2 310	2 230	
	Rear outrigger down (over rear)					*3 950	*3 950	*3 730	3 150	*2 310	*2 310	<u>ا</u>
4.5 m	Front outrigger and rear blade down (over rear)					*3 950	*3 950	*3 730	*3 730	*2 310	*2 310	6.6
	Front blade and rear outrigger down (over rear)					*3 950	*3 950	*3 730	*3 730	*2 310	*2 310	
	4 outrigger down (over rear)					*3 950	*3 950	*3 730	*3 730	*2 310	*2 310	
	Rear blade up (over front)			*7 130	6 180	*4 900	3 400	3 690	2 230	*2 330	1 730	
	Rear blade down (over rear)			*7 130	*7 130	*4 900	3 890	*4 070	2 550	*2 330	1 980	
	Rear outrigger down (over rear)			*7 130	*7 130	*4 900	4 730	*4 070	3 070	*2 330	*2 330	
3.0 m	Front outrigger and rear blade down (over rear)			*7 130	*7 130	*4 900	*4 900	*4 070	3 890	*2 330	*2 330	7.0
	Front blade and rear outrigger down (over rear)			*7 130	*7 130	*4 900	*4 900	*4 070	4 010	*2 330	*2 330	
	4 outrigger down (over rear)			*7 130	*7 130	*4 900	*4 900	*4 070	*4 070	*2 330	*2 330	
	Rear blade up (over front)			, , , , ,	7 100	5 500	3 170	3 590	2 130	*2 480	1 650	
1.5 m	Rear blade down (over rear)					*5 920	3 660	*4 490	2 450	*2 480	1 890	
	Rear outrigger down (over rear)					*5 920	4 480	*4 490	2 970	*2 480	2 300	
	Front outrigger and rear blade down (over rear)					*5 920	5 790	*4 490	3 780	*2 480	*2 480	7.17
	Front blade and rear outrigger down (over rear)					*5 920	*5 920	*4 490	3 910	*2 480	*2 480	
	4 outrigger down (over rear)					*5 920	*5 920	*4 490	*4 490	*2 480	*2 480	
	Rear blade up (over front)			*6 300	5 370	5 340	3 030	3 510	2 060	*2 820	1 700	
	, ,			*6 300	*6 300	*6 480	3 510	*4 740	2 370	*2 820	1 950	
	Rear blade down (over rear)			*6 300	*6 300	*6 480	4 330	*4 740	2 900	*2 820	2 380	
n (Ground				*6 300	*6 300	*6 480				*2 820	*2 820	6.9
	Front outrigger and rear blade down (over rear)					*6 480	5 620 5 830	*4 740	3 700		*2 820	
	Front blade and rear outrigger down (over rear)			*6 300	*6 300			*4 740	3 830	*2 820		
	4 outrigger down (over rear)	*F 000	*E 000	*6 300	*6 300	*6 480	*6 480	*4 740	4 470	*2 820	*2 820	
	Rear blade up (over front)	*5 260	*5 260	*9 500	5 370	5 290	2 990	3 490	2 050	3 240	1 910	
	Rear blade down (over rear)	*5 260	*5 260	*9 500	6 380	*6 340	3 470	*4 530	2 360	*3 510	2 200	
-1.5 m	Rear outrigger down (over rear)	*5 260	*5 260	*9 500	8 130	*6 340	4 280	*4 530	2 880	*3 510	2 680	6.35
	Front outrigger and rear blade down (over rear)	*5 260	*5 260	*9 500	*9 500	*6 340	5 580	*4 530	3 690	*3 510	3 420	
	Front blade and rear outrigger down (over rear)	*5 260	*5 260	*9 500	*9 500	*6 340	5 790	*4 530	3 810	*3 510	*3 510	
	4 outrigger down (over rear)	*5 260	*5 260	*9 500	*9 500	*6 340	*6 340	*4 530	4 450	*3 510	*3 510	
	Rear blade up (over front)			*7 740	5 490	*5 250	3 050			*4 130	2 500	
	Rear blade down (over rear)			*7 740	6 5 1 0	*5 250	3 540			*4 130	2 880	
-3.0 m	Rear outrigger down (over rear)			*7 740	*7 740	*5 250	4 350			*4 130	3 520	5.26
	Front outrigger and rear blade down (over rear)			*7 740	*7 740	*5 250	*5 250			*4 130	*4 130	
	Front blade and rear outrigger down (over rear)			*7 740	*7 740	*5 250	*5 250			*4 130	*4 130	
Fro Fro	Front blade and rear outrigger down (over rear)  4 outrigger down (over rear)			*7 740 *7 740	*7 740 *7 740	*5 250 *5 250	*5 250 *5 250			*4 130		130

	W MONOBLOCK BOOM, ARM 2.52 M, 3 100					radius						Unit :
	Stabilization	1.5	5 m	3.0	) m	4.5	m .	6.0	) m	At	max. rea	ch
		ů	₽	ď	₽	Ů	₽	ů	₽	ů	₽	mete
	Rear blade up (over front)					*3 560	*3 560			*2 440	*2 440	
	Rear blade down (over rear)					*3 560	*3 560			*2 440	*2 440	
	Rear outrigger down (over rear)					*3 560	*3 560			*2 440	*2 440	
6.0 m	Front outrigger and rear blade down (over rear)					*3 560	*3 560			*2 440	*2 440	5.73
	Front blade and rear outrigger down (over rear)					*3 560	*3 560			*2 440	*2 440	
	4 outrigger down (over rear)					*3 560	*3 560			*2 440	*2 440	
	Rear blade up (over front)					*3 950	3 780	*3 730	2 430	*2 310	2 070	
	Rear blade down (over rear)					*3 950	*3 950	*3 730	2 760	*2 310	*2 310	
	Rear outrigger down (over rear)					*3 950	*3 950	*3 730	3 300	*2 310	*2 310	
4.5 m	Front outrigger and rear blade down (over rear)					*3 950	*3 950	*3 730	*3 730	*2 310	*2 310	6.6
	Front blade and rear outrigger down (over rear)					*3 950	*3 950	*3 730	*3 730	*2 310	*2 310	
	4 outrigger down (over rear)					*3 950	*3 950	*3 730	*3 730	*2 310	*2 310	
	Rear blade up (over front)			*7 130	6 490	*4 900	3 570	3 850	2 350	*2 330	1 830	
	Rear blade down (over rear)			*7 130	*7 130	*4 900	4 080	*4 070	2 680	*2 330	2 090	
	Rear outrigger down (over rear)			*7 130	*7 130	*4 900	*4 900	*4 070	3 220	*2 330	*2 330	
3.0 m	Front outrigger and rear blade down (over rear)			*7 130	*7 130	*4 900	*4 900	*4 070	4 040	*2 330	*2 330	7.07
	Front blade and rear outrigger down (over rear)			*7 130	*7 130	*4 900	*4 900	*4 070	*4 070	*2 330	*2 330	
	4 outrigger down (over rear)			*7 130	*7 130	*4 900	*4 900	*4 070	*4 070	*2 330	*2 330	
	Rear blade up (over front)			7 100	7 100	5 740	3 350	3 750	2 260	*2 480	1 750	-
	Rear blade down (over rear)					*5 920	3 850	*4 490	2 580	*2 480	2 000	
1.5 m	Rear outrigger down (over rear)					*5 920	4 690	*4 490	3 120	*2 480	2 420	
	Front outrigger and rear blade down (over rear)					*5 920	*5 920	*4 490	3 940	*2 480	*2 480	7.
	Front blade and rear outrigger down (over rear)					*5 920	*5 920	*4 490	4 070	*2 480	*2 480	
	4 outrigger down (over rear)					*5 920	*5 920	*4 490	*4 490	*2 480	*2 480	
	Rear blade up (over front)			*6 300	5 670	5 580	3 210	3 670	2 190	*2 820	1 800	
	Rear blade down (over rear)			*6 300	*6 300	*6 480	3 700	*4 740	2 510	*2 820	2 060	
	Rear outrigger down (over rear)			*6 300	*6 300	*6 480	4 540	*4 740	3 040	*2 820	2 500	
m (Ground)	Front outrigger and rear blade down (over rear)			*6 300	*6 300	*6 480	5 860	*4 740	3 860	*2 820	*2 820	6.9
	Front blade and rear outrigger down (over rear)			*6 300	*6 300	*6 480	6 080	*4 740	3 990	*2 820	*2 820	
	4 outrigger down (over rear)			*6 300	*6 300	*6 480	*6 480	*4 740	4 650	*2 820	*2 820	
	Rear blade up (over front)	*5 260	*5 260	*9 500	5 680	5 530	3 170	3 650	2 170	3 390	2 030	
	, ,	*5 260	*5 260	*9 500					2 490	*3 510	2 320	
	Rear blade down (over rear)  Rear outrigger down (over rear)	*5 260	*5 260	*9 500	6 720 8 510	*6 340 *6 340	3 660 4 490	*4 530 *4 530	3 020	*3 510	2 810	
-1.5 m	Front outrigger and rear blade down (over rear)	*5 260	*5 260	*9 500	*9 500	*6 340	5 810	*4 530	3 840	*3 510	*3 510	6.3
	Front blade and rear outrigger down (over rear)	*5 260	*5 260	*9 500	*9 500	*6 340	6 030	*4 530	3 970	*3 510	*3 510	
	30 ( )				*9 500							
	4 outrigger down (over rear)  Rear blade up (over front)	*5 260	*5 260	*9 500 *7 740	5 800	*6 340 *5 250	*6 340 3 230	*4 530	*4 530	*3 510 *4 130	*3 510 2 650	
	Rear blade down (over rear)			*7 740	6 850	*5 250	3 730			*4 130	3 040	
-3.0 m	Rear outrigger down (over rear)			*7 740	*7 740	*5 250	4 560			*4 130	3 690	5.26
	Front outrigger and rear blade down (over rear)			*7 740	*7 740	*5 250	*5 250			*4 130	*4 130	
	Front blade and rear outrigger down (over rear)			*7 740	*7 740	*5 250	*5 250			*4 130	*4 130	
	4 outrigger down (over rear)			*7 740	*7 740	*5 250	*5 250			*4 130	*4 130	

	W 2-PIECE BOOM, ARM 2.52 M, 2 800 P					Load		nt or rea					max. rea	Unit : k
	Stabilization	1.5	5 m	3.0	) m	4.5	m	6.0	) m	7.5	m	At	IIIax. Iea	
		Ů	₽	ů	₽	ů	₽	ů	₽	ů	₽	ů	₽	mete
	Rear blade up (over front)					*3 820	3 700					*2 840	*2 840	
	Rear blade down (over rear)					*3 820	*3 820					*2 840	*2 840	
7.5	Rear outrigger down (over rear)					*3 820	*3 820					*2 840	*2 840	5.04
7.5 m	Front outrigger and rear blade down (over rear)					*3 820	*3 820					*2 840	*2 840	5.04
	Front blade and rear outrigger down (over rear)					*3 820	*3 820					*2 840	*2 840	
	4 outrigger down (over rear)					*3 820	*3 820					*2 840	*2 840	
	Rear blade up (over front)					*3 740	3 710	*3 490	2 330			*2 440	2 040	
	Rear blade down (over rear)					*3 740	*3 740	*3 490	2 650			*2 440	2 340	
	Rear outrigger down (over rear)					*3 740	*3 740	*3 490	3 190			*2 440	*2 440	
6.0 m	Front outrigger and rear blade down (over rear)					*3 740	*3 740	*3 490	*3 490			*2 440	*2 440	6.41
	Front blade and rear outrigger down (over rear)					*3 740	*3 740	*3 490	*3 490			*2 440	*2 440	
	4 outrigger down (over rear)					*3 740	*3 740	*3 490	*3 490			*2 440	*2 440	
	Rear blade up (over front)			*4 360	*4 360	*4 280	3 630	*3 730	2 380			*2 300	1 650	
	Rear blade down (over rear)			*4 360	*4 360	*4 280	*4 090	*3 730	2 710			*2 300	1 900	
	Rear outrigger down (over rear)			*4 360	*4 360	*4 280	*4 280	*3 730	3 200			*2 300	*2 300	
4.5 m	Front outrigger and rear blade down (over rear)			*4 360	*4 360	*4 280	*4 280	*3 730	*3 730			*2 300	*2 300	7.21
	Front blade and rear outrigger down (over rear)			*4 360	*4 360	*4 280	*4 280	*3 730	*3 730			*2 300	*2 300	
	4 outrigger down (over rear)			*4 360	*4 360	*4 280	*4 280	*3 730	*3 730			*2 300	*2 300	
	Rear blade up (over front)			*6 860	6 220	*5 210	3 530	3 710	2 370	2 590	1 520	*2 300	1 470	
3.0 m	Rear blade down (over rear)			*6 860	*6 860	*5 210	3 980	*4 090	2 690	*2 950	1 760	*2 300	1 700	
	Rear outrigger down (over rear)			*6 860	*6 860	*5 210	4 710	*4 090	3 170	*2 950	2 150	*2 300	2 080	
	Front outrigger and rear blade down (over rear)			*6 860	*6 860	*5 210	*5 210	*4 090	3 880	*2 950	2 740	*2 300	*2 300	7.62
	Front blade and rear outrigger down (over rear)			*6 860	*6 860	*5 210	*5 210	*4 090	3 990	*2 950	2 830	*2 300	*2 300	
	4 outrigger down (over rear)			*6 860	*6 860	*5 210	*5 210	*4 090	*4 090	*2 950	*2 950	*2 300	*2 300	
	Rear blade up (over front)	*6 380	*6 380	*8 200	6 110	5 500	3 490	3 700	2 290	2 560	1 490	*2 410	1 410	
	Rear blade down (over rear)	*6 380	*6 380	*8 200	7 010	*6 040	3 930	*4 450	2 620	*3 600	1 720	*2 410	1 630	
	Rear outrigger down (over rear)	*6 380	*6 380	*8 200	*8 200	*6 040	4 640	*4 450	3 150	*3 600	2 120	*2 410	2 010	
1.5 m	Front outrigger and rear blade down (over rear)	*6 380	*6 380	*8 200	*8 200	*6 040	5 730	*4 450	*3 860	*3 600	2 700	*2 410	*2 410	7.72
	Front blade and rear outrigger down (over rear)	*6 380	*6 380	*8 200	*8 200	*6 040	5 900	*4 450	3 970	*3 600	2 790	*2 410	*2 410	
	4 outrigger down (over rear)	*6 380	*6 380	*8 200	*8 200	*6 040	*6 040	*4 450	*4 450	*3 600	3 240	*2 410	*2 410	
	Rear blade up (over front)	*8 080			6 180	*5 540	3 440	3 640	2 160	2 510	1 440	2 500	1 440	
	Rear blade down (over rear)	*8 080		*9 520		*6 310	3 950	*4 600	2 480	*2 750	1 680	*2 660	1 670	
	Rear outrigger down (over rear)	*8 080			8 570	*6 310	4 710	*4 600	3 020	*2 750	2 070	*2 660	2 060	
m (Ground)	Front outrigger and rear blade down (over rear)	*8 080	*8 080	*9 520	*9 520	*6 310	5 760	*4 600	3 830	*2 750	2 660	*2 660	2 650	7.5
	Front blade and rear outrigger down (over rear)	*8 080			*9 520	*6 310	*5 920	*4 600	3 960	*2 750	2 750	*2 660	*2 660	
	4 outrigger down (over rear)	*8 080			*9 520	*6 310	*6 310	*4 600	4 500	*2 750	*2 750	*2 660	*2 660	
	Rear blade up (over front)	*12 370		*10 140	5 900	5 650	3 260	3 520	2 040	2 700	2700	2 780	1 600	
	Rear blade down (over rear)		*12 370		6 960	*6 400	3 770	*4 670	2 360			*3 150	1 860	
	Rear outrigger down (over rear)		*12 370		8 780	*6 400	4 610	*4 670	2 890			*3 150	2 290	
-1.5 m	Front outrigger and rear blade down (over rear)	*12 370		*10 140		*6 400	5 930	*4 670	3 710			*3 150	2 940	6.97
		*12 370		*10 140		*6 400	6 140	*4 670	3 840			*3 150	3 040	
	Front blade and rear outrigger down (over rear)		*12 370			*6 400	*6 400	*4 670	4 490			*3 150	*3 150	
	4 outrigger down (over rear)							4070	4 490					
	Rear blade up (over front)	*18 500		*10 450		5 440	3 070					3 760	2 160	
	Rear blade down (over rear)	*18 500		*10 450		*6 250	3 570					*3 910	2 510	
-3.0 m	Rear outrigger down (over rear)	*18 500		*10 450		*6 250	4 400					*3 910	3 080	5.69
	Front outrigger and rear blade down (over rear)	*18 500 *18 500	*18 500 *18 500			*6 250 *6 250	5 720 5 940					*3 910	*3 910 *3 910	
	Front blade and rear outrigger down (over rear)											*3 910		

	W 2-PIECE BOOM, ARM 2.52 M, 3 100 F					Load r		t or rear		<u> </u>				Jnit : k
	Stabilization	1.5	m	3.0	m	4.5	m	6.0	m	7.5	m	ALI	nax. rea	JH
		ů	₽	ď	₽	ů	₽	ů	₽	ů	₽	ů	₽	mete
	Rear blade up (over front)					*3 820	*3 820					*2 840	*2 840	
	Rear blade down (over rear)					*3 820	*3 820					*2 840	*2 840	
	Rear outrigger down (over rear)					*3 820	*3 820					*2 840	*2 840	<u>ا</u> ۔ .
7.5 m	Front outrigger and rear blade down (over rear)					*3 820	*3 820					*2 840	*2 840	
	Front blade and rear outrigger down (over rear)					*3 820	*3 820					*2 840	*2 840	
	4 outrigger down (over rear)					*3 820	*3 820					*2 840	*2 840	
	Rear blade up (over front)					*3 740	*3 740	*3 490	2 450			*2 440	2 160	
	Rear blade down (over rear)					*3 740	*3 740	*3 490	2 790			*2 440	*2 440	
	Rear outrigger down (over rear)					*3 740	*3 740	*3 490	3 330			*2 440	*2 440	
6.0 m	Front outrigger and rear blade down (over rear)					*3 740	*3 740	*3 490	*3 490			*2 440	*2 440	6.
	Front blade and rear outrigger down (over rear)					*3 740	*3 740	*3 490	*3 490			*2 440	*2 440	
	4 outrigger down (over rear)					*3 740	*3 740	*3 490	*3 490			*2 440	*2 440	
	Rear blade up (over front)			*4 360	*4 360	*4 280	*3 780	*3 730	2 510			*2 300	1 750	
	Rear blade down (over rear)			*4 360	*4 360	*4 280	4 250	*3 730	2 830			*2 300	2 010	
4.5 m	Rear outrigger down (over rear)			*4 360	*4 360	*4 280	*4 280	*3 730	3 330			*2 300	*2 300	
	Front outrigger and rear blade down (over rear)			*4 360	*4 360	*4 280	*4 280	*3 730	*3 730			*2 300	*2 300	7.
	Front blade and rear outrigger down (over rear)			*4 360	*4 360	*4 280	*4 280	*3 730	*3 730			*2 300	*2 300	
	4 outrigger down (over rear)			*4 360	*4 360	*4 280	*4 280	*3 730	*3 730			*2 300	*2 300	
	Rear blade up (over front)			*6 860	*6 470	*5 210	3 680	3 850	2 490	2 710	1 620	*2 300	1 560	-
	Rear blade down (over rear)			*6 860	*6 860	*5 210	*4 140	*4 090	2 820	*2 950	1 860	*2 300	1 800	
	Rear outrigger down (over rear)			*6 860	*6 860	*5 210	4 880	*4 090	3 290	*2 950	2 260	*2 300	2 190	
3.0 m	Front outrigger and rear blade down (over rear)			*6 860	*6 860	*5 210	*5 210	*4 090	4 010	*2 950	2 850	*2 300	*2 300	7
	Front blade and rear outrigger down (over rear)			*6 860	*6 860	*5 210	*5 210	*4 090	*4 090	*2 950	2 950	*2 300	*2 300	
	4 outrigger down (over rear)			*6 860	*6 860	*5 210	*5 210	*4 090	*4 090	*2 950	*2 950	*2 300	*2 300	
	Rear blade up (over front)	*6 380	*6 380	*8 200	6 360	*5 700	3 640	3 830	2 410	2 670	1 590	*2 410	1 500	7.72
	Rear blade down (over rear)	*6 380	*6 380	*8 200	7 290	*6 040	4 090	*4 450	2 750	*3 600	1 830	*2 410	1 730	
	Rear outrigger down (over rear)	*6 380	*6 380	*8 200	*8 200	*6 040	4 820	*4 450	3 280	*3 600	2 220	*2 410	2 110	
1.5 m	Front outrigger and rear blade down (over rear)	*6 380	*6 380	*8 200	*8 200	*6 040	5 910	*4 450	*3 990	*3 600	2 820	*2 410	*2 410	
	Front blade and rear outrigger down (over rear)	*6 380	*6 380	*8 200	*8 200	*6 040	*6 040	*4 450	4 100	*3 600	2 910	*2 410	*2 410	
		*6 380	*6 380	*8 200	*8 200	*6 040	*6 040	*4 450	*4 450	*3 600	3 370	*2 410	*2 410	
	4 outrigger down (over rear)	*8 080	*8 080	*9 520	6 440	*5 730	3 610	3 800	2 280	2 630	1 540	*2 620	1 530	-
	Rear blade up (over front)	*8 080	*8 080	*9 520		*6 310		*4 600						
	Rear blade down (over rear)	*8 080	*8 080	*9 520	7 380 8 880	*6 310	4 140 4 870	*4 600	2 620 3 160	*2 750 *2 750	1 780 2 170	*2 660 *2 660	1 770 2 170	
m (Ground)														7.
	Front outrigger and rear blade down (over rear)	*8 080	*8 080 *8 080	*9 520 *9 520	*9 520	*6 310	*5 940	*4 600 *4 600	3 990	*2 750	*2 750 *2 750	*2 660	*2 660 *2 660	
	Front blade and rear outrigger down (over rear)	*8 080	*8 080		*9 520 *9 520	*6 310	6 100		4 120	*2 750	*2 750	*2 660		
	4 outrigger down (over rear)	*8 080		*9 520		*6 310	*6 310	*4 600	4 600	*2 750	2750	*2 660	*2 660	-
	Rear blade up (over front)		*12 370		6 200	5 890	3 440	3 680	2 160			2 910	1 700	
	Rear blade down (over rear)		*12 370		7 300	*6 400	3 950		2 490			*3 150	1 970	1
-1.5 m	Rear outrigger down (over rear)		*12 370		*9 160	*6 400	4 810	*4 670	3 040			*3 150	2 410	6
	Front outrigger and rear blade down (over rear)			*10 140		*6 400	*6 150		3 870			*3 150	3 070	1
	Front blade and rear outrigger down (over rear)		*12 370		*10 140	*6 400	6 260	*4 670	4 000			*3 150	*3 150	
	4 outrigger down (over rear)			*10 140		*6 400	*6 400	*4 670	4 660			*3 150	*3 150	-
	Rear blade up (over front)		*18 500		6 070	5 680	3 240					*3 910	2 290	
	Rear blade down (over rear)			*10 450		*6 250	3 750					*3 910	2 650	
-3.0 m	Rear outrigger down (over rear)		*18 500		9 020	*6 250	4 610					*3 910	3 230	5.
	Front outrigger and rear blade down (over rear)	*18 500		*10 450		*6 250	5 960					*3 910	*3 910	
	Front blade and rear outrigger down (over rear)	*18 500	*18 500	*10 450	*10 450	*6 250	6 180					*3 910	*3 910	
	4 outrigger down (over rear)	*18 500	*18 500	*10 450	*10 450	*6 250	*6 250					*3 910	*3 910	

## **EQUIPMENT**

ENGINE	
Aftertreatment device	•
Air cleaner double filters	•
Alternator 100 A	•
Auto idle system	•
Auto shut-down control	•
Cartridge-type engine oil filter	•
Cartridge-type fuel main filter	•
DEF/AdBlue® tank inlet strainer and extension filler	•
DEF/AdBlue® tank with ISO magnet adapter	•
Dry-type air filter with evacuator valve (with air filter restriction indicator)	•
Dust-proof indoor net	•
ECO/PWR mode control	•
Engine oil drain coupler	•
Expansion tank	•
Fan guard	•
Fuel pre-filter with water separator	•
Isolation-mounted engine	•
Maintenance free pre-cleaner	0
Radiator, oil cooler and intercooler	•

HY				_
= 5.4	B1-#4	 	- A-A-	 V W / I

Auto power lift	•
Control valve with main relief valve	•
Extra port for control valve	•
Full-flow filter	•
High mesh full flow filter with restriction indicator	0
Hose rupture valve for arm	•
Hose rupture valve for boom	•
Pilot filter	•
Power boost	•
Shockless valve in pilot circuit	•
Steering filter	•
Suction filter	•
Swing dampener valve	•
Variable reliefvalve for breaker & crusher	•
Work mode selector	•

CAB	
All-weather sound suppressed steel cab	•
AM-FM radio	•
Ashtray	•
Auto control air conditioner	•
AUX function lever (Breaker assist)	•
AUX terminal and storage	•
Cigarette lighter 24 V	•
CRES V (Center pillar reinforced structure) cab	•
Drink holder with hot & cool function	•
Electric double horn	•
Engine shut-off switch	•
Equipped with reinforced, tinted	

(green color) glass windows Evacuation hammer • Floor mat Footrest • Front window washer • Hot & cool box • Intermittent windshield wipers • Key cylinder light • Laminated round glass window 0 LED room light with door courtesy • OPG top guard Level II (ISO10262) 0 compliant cab Pilot control shut-off lever • 0 Power outlet 12 V Rain guard • Rear tray • Retractable seat belt • ROPS (ISO12117-2) compliant cab • Rubber radio antenna • Seat : air suspension seat with heater • Seat adjustment part : backrest, armrest, height and angle, slide forward / back Short wrist control levers Sun visor • Transparent roof with slide curtain Windows on front, upper, lower and

• : Standard equipment

## **MONITOR SYSTEM**

Alarms:

overheat, engine warning, engine oil pressure, alternator, minimum fuel level, hydraulic filter restriction, air filter restriction, work mode, overload, SCR system trouble, etc

Alarm buzzers:

overheat, engine oil pressure, overload, SCR system trouble

Attachment operational information

Display of meters:

Speedometer, Tachometer, Tripmeter, water temperature, hour, fuel rate, clock, DEF/AdBlue® rate

Other displays:

work mode, auto-idle, glow, rearview monitor, operating conditions, etc

32 languages selection

### LIGHTS

Additional boom light with cover	0
Additional cab roof front lights	0
Additional cab roof rear lights	0
Brake lamps	•
Clearance lamps	•
Hazard lamps	•
Licence lamp	0
Rotating lamp	0
Turn signal lamps	•
Working lights	•
2 working lights	•

## **UPPER STRUCTURE**

Batteries 2 x 93 Ah	•
Battery disconnect switch	•
Body top handrail	•
Counterweight 2 800 kg	•
Counterweight 3 100 kg	0
Electric fuel refilling pump with auto stop and filter	•
Fuel level float	•
Handrail (cab top)	•
Handrail (platform)	•
Hydraulic oil level gauge	•
Rear view camera	•
Rear view mirror (right & left side)	•
Side view camera	0
Skid-resistant plates and handrails	•
Swing parking brake	•
Undercover	•

O: Optional equipment

UNDERCARRIAGE	
Clamshell bracket	0
Front cover	0
Front dozer blade + rear outrigger	0
Front outrigger + rear dozer blade	0
Front outrigger + rear outrigger	0
Parking brake	•
Rear dozer blade	0
Rear outrigger	0
Right toolbox	0
Toolbox: left chassis	•
Traction types pattern tires	•

## FRONT ATTACHMENTS

(10.00-20 14PR)

4 tie down brackets

Tire spacer

Casted bucket link A	•
Centralized lubrication system	•
Dirt seal on all bucket pins	•
Flanged pin	•
HN bushing	•
Reinforced link B	0
Reinforced resin thrust plate	•
WC (tungsten-carbide) thermal spraying	•
Welded bucket link A	0

## **ATTACHMENTS**

Accessories for 2 speed selector	0
Additional pump (30 L/min)	0
Assist piping	0
Attachment basic piping	•
Breaker and crusher piping	•
Clamshell piping	0
HSB Parts for breaker and crusher	•
Pilot accumulator	•
PTO valve	0

## MISCELLANEOUS

Global e-Service	•
Lockable fuel refilling cap	•
Lockable machine covers	•
Onboard information controller	•
Standard tool kit	•
Travel direction mark on chassis frame	•

left side can be opened

4 fluid-filled elastic mounts

2 speakers

## **MEMO**

Prior to operating this machine, including satellite communication system, in a country other than a country of its intended use, it may be necessary to make modifications to it so that it complies with the local regulatory standards (including safety standards) and legal requirements of that particular country. Please do not export or operate this machine outside	These specifications are subject to change without notice.  Illustrations and photos show the standard models, and may or may not include optional equipment, accessories, and all standard equipment with some differences in color and features. Before use, read and understand the Operator's Manual for proper operation.
the country of its intended use until such compliance has been confirmed.  Please contact your Hitachi dealer in case of questions about compliance.	

KS-EN366EU

Printed in Europe

**Hitachi Construction Machinery** 

www.hcme.com